

Available Online at http://www.recentscientific.com

CODEN: IJRSFP (USA)

International Journal of Recent Scientific Research Vol. 8, Issue, 6, pp. 17666-17672, June, 2017 International Journal of Recent Scientific Re*r*earch

DOI: 10.24327/IJRSR

Research Article

PHYSIOLOGICAL ATTRIBUTES FOR YIELD DECLINE IN SUGARCANE UNDER MONOCULTURING

Hase C.P1* and Ghayal N.A²

¹Department of Botany, BaburaojiGholap College, Sangvi, Pune- 411027, M.S., India ²Department of Botany, MES AbasahebGarware College, Karve Road, Pune, 411004, M.S., India

DOI: http://dx.doi.org/10.24327/ijrsr.2017.0806.0401

ARTICLE INFO	ABSTRACT	
Article History: Received 10 th March, 2017 Received in revised form 14 th April, 2017 Accepted 08 th May, 2017 Published online 28 th June, 2017	Sugarcane is a wonderful industrial cash crop which is most efficient solar energy harvester and highly stress tolerant. It is planted by stem cuttings (setts) ratooning is the main practice for sugarcane cultivation throughout the world. The productivity of sugarcane under multi-ratooning is declining by 30-50 % every year, due to reduction in cane population per hectare. To find out concrete reasons for this decline an attempt was made to analyze the alterations in physiological, biochemical and enzymological parameters in ratoon cane plants, under monoculturing. To accomplish this objective sugarcane cultivar - Co 86032 from two different sites under ratooning	
Key Words:	was used. For all analyses standard physiological procedures were used. The results revealed to plant cane had higher contents of proteins and starch than successively increasing number of rato	
Allelopathy, allelobiogenesis stress, multiratooning, physiological analyses,	while total sugars increased in amount. There was also observed gradually increasing rate of accumulation of different antioxidants like proline and glycine betaine along with rationing. It had	

parameters in ration cane plants could be assigned to allelobiogenesis stress caused due to synergistic effects of allelochemicals produced during rationing.
Copyright © Hase C.P and Ghayal N.A, 2017, this is an open-access article distributed under the terms of the Creative Commons Attribution License, which permits unrestricted use, distribution and reproduction in any medium, provided the

INTRODUCTION

original work is properly cited.

sugarcane

Sugarcane is an important industrial crop cultivated in tropical and subtropical areas of more than 121 different countries in the world, mainly for sugar and biofuel production. This cash crop is planted by stem cuttings (setts). Due to millable stalks raised within 12 to 18 months, tones of trash (dried leaves) per hectare are left behind in the field. The utilization/ disposal of this trash is a great problem for the cane growers and hence either they cut it into small pieces and use as soil amendments to the second ratoon or they burn the whole trash in the field of self and start growing ratoon crop.

In addition to *adsali*, pre-seasonal and *suru*, ratooning is the main practice for sugarcane cultivation which is highly eco - profitable to the farmers and sugar factories, because of low cost of cultivation and higher recovery. But the productivity of sugarcane under multi-ratooning goes on declining by almost 30-50 % every year, due to reduction in cane population (Sundara, 1999). Several factors like soil sickness, drastic changes in physiological, biochemical and enzymological parameters in ratoon cane plants, accumulation of phytotoxic allelochemicals in the soil, autotoxicity etc. are the main

reasons for this (Sampietro, 2006 a, b, 2007 a). According to Chou and Lin (1976) autotoxicity during monoculturing of sugarcane was mainly due to allelopathy, which causes the decline in cane population and cane yield.

stimulated the activities of antioxidant enzymes like SOD, POD and PPO in cultivar of both fields under monoculturing. The significant changes in physiological, biochemical and enzymological

The allelochemicals released through root system and sugarcane trash accumulate in the soil and generate very specific types of abiotic stress, known as allelobiogenesis (Dhumal, 2007). It adversely affects basic metabolic processes and enzymatic activities in sugarcane, grown under monoculturing. The intensity of this stress inhibits photosynthesis, carbohydrate metabolic processes. The plants under stress generate reactive oxygen species (ROS), which cause cellular damage. To avoid this, plant produces various types of antioxidants like proline, glycine betaine, phenolics Muller *et al* (1989) etc. Proline acts as osmoprotectant, while phenolics accumulate in soil and affect various metabolic processes in cane plants.

It also shows stimulation in the activities of ROS scavenging enzymes like SOD, POD and PPO. Such biocatalysts protect the plants from stress injuries. Their level and changes in the activities indicate stress tolerance or susceptibility of the plants. The alterations in over all metabolic processes affect growth and yield. Considering all these aspects an attempt was made to determine the effects of physiological, biochemical and enzymological factors of the cane during multi-ratooning and understand the causes of yield reduction of the ratoon cane.

MATERIALS AND METHODS

- 1. Selection of sites-Both the selected sites were from Pune District.
 - A cropfield from village Malegaon, Malegaon Bk. (Shivnagar), Tal. Baramati, District Pune.
 - A cropfieldfrom village Ozar, Nivrittinagar, Shiroli, Tal. Junnar, District Pune
- 2. Selection of sugarcane cultivar-Co 86032
- 3. Selection of experimental ratoon cane field
 - The selected ratoon field had total area under ratooning about one hectare and maximum frequency of ratooning upto sixth ratoon.
 - Second ratoon field had more area under ratooning about six hectare and maximum frequency of ratooning upto sixth ratoon.
- 4. **Collection of green and dry leaf samples of sugarcane under monocropping.**-The randomly selected third leaf from top, which is physiologically active, was collected from twenty five different plants Co 86032 at the age of eight months, The composite leaf samples were representing plant cane, 2nd, 3rd, 5th and 6th ratoons.
- 5. Physiological and biochemical analysis of green and dry leaf samples of sugarcane under monocropping.
 - Total chlorophylls were estimated as per the method of Arnon (1949)
 - The amounts of soluble proteins were estimated by employing Lowry *et al* (1951) method.
 - Total carbohydrates were determined according to the method of Thayumanavan and Sadasivam (1984)
 - The proline content in composite leaf samples was determined by following the method of Bates *et al.* (1973).
 - Glycine betaine was estimated as per the method of Ishitani *et al.* (1993).
 - The lipid peroxidation was measured in terms of malondialdehyde (MDA) by using Heath and Packer (1968) method.
 - The activity of SOD was determined according to method of Dhindsa *et al* (1981).
 - The activity of POX was assayed by using Vidyasekharan and Durairaj (1973) method.
 - The activity of PPO was assayed as per the method of Vidyasekharan and Durairaj (1973).
- 6. Statistical analyses-The data were summarized as the pooled means of three replicates each over two years with standard deviation as the measures of variability. LSD at p = 0.05 was used to test significant difference of results between the means. The statistical analysis was carried out by using Sigmastat 3.5 (SYSTAT) and Microsoft Excel 2007.

RESULTS AND DISCUSSION

Metabolic activities under monoculturing

Results on Photosynthetic pigments: The results shown in Table 1 indicated that the range of reduction in total chlorophyll pigments, with respect to plant cane in Baramati field was in order of 6th ratoon (2.63) > 5th (2.81) > 3rd (3.17) > 2nd (3.20) > plant cane (3.47 mg g⁻¹ fwt). While this range of reduction in Ozar field was in order of 6th ratoon (2.52) > 5th (2.71) > 3rd (2.88) > 2nd (3.10) > plant cane (3.20 mg g⁻¹ fwt).

Table 1 Photosynthetic pigments in the leaves ofsugarcane cultivar Co 86032 from Baramati and Ozarfields under monoculturing.

Frequency of	Total chlorophylls (mg g ⁻¹)		
ratooning	Baramati field	Ozar field	
Plant cane	3.47±0.31	3.15±0.28	
2^{nd}	3.20±0.48	2.88±0.26	
3 rd	3.17±0.44	2.78±0.36	
5 th	2.81±0.22	2.51±0.15	
6 th	2.63±0.18	2.39±0.26	
LSD 0.05	0.46	0.36	
Significance	**	**	

[#]Data are mean values (n=5) followed by \pm standard deviation. '*', '**' and 'ns' represent significance at p<0.05, p<0.01 and non-significance, respectively.

Discussion on Photosynthetic pigments

These results are in agreement with many allelopathy workers, who have also reported decrease in photosynthetic pigments in different plants due to allelopathic influence of different types of allelochemicals, released through leachates. The reduction in photosynthetic pigments like chlorophyll a, b and total chlorophylls was reported Padhy *et al* (2000), Ervin and Wetzel (2000), Singh *et al*(2002), Einhellig (2002), Singh and Singh (2003) and Al-Wakeel *et al.* (2007) in oat, wheat, lentil, sorghum, fingermillet, rice, peanut, black gram, mungbean, mustard and pea due to leaf extracts/leachates/residues of wheat, *Rhamnus, Eucalyptus, Wedelia, Andrographis, Ficus, Ageratum, Acacia* and *Eucalyptus* respectively.

The increase or decrease in chlorophyll pigments is also attributed to the allelopathic influence of monoculturing. The variety of allelochemicals and phytotoxic chemicals released through the sugarcane trash and exudates through its old root system and decomposing residues, might be adversely affecting the contents of photosynthetic pigments.

Results on Organic constituents

The organic constituents like amino acids, proteins, carbohydrates are the important indicators of metabolic status of crop plants, which are usually influenced by adverse environmental factors, stress conditions and allelochemicals. Blum (1996, 1998) had also proposed similar view and indicated that the studies on production of different primary and secondary metabolites help to explain the inhibition or stimulation of their biosynthetic pathways, due to different types of external factors including allelochemicals. As explained by Sampietro and Vattuone (2006 c) the accumulation or reduction of different primary metabolites and organic constituents may give an idea about the intensity and level of their allelopathic nature.

According to Zeng *et al.* (2001) understanding of the various physiological and biochemical processes, leading to synthesis of different organic compounds help to understand the allelopathic interaction on recipient plants. Similar view was proposed by the pioneer allelopathy workers like Rice (1984), Einhellig (1986, 1995) and Seigler (1996). They highly emphasized the importance of physiological investigation in allelopathy.

Proteins: The results recorded in Fig. 1 revealed that protein contents were significantly decreased in both the fields, with increase in number of multi-ratooning. The results are highly significant.

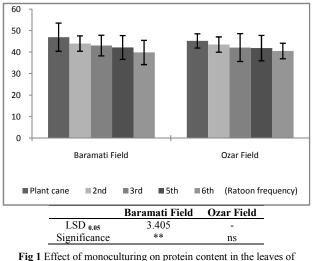


Fig 1 Effect of monoculturing on protein content in the leaves of sugarcane cultivar Co 86032 from Baramati and Ozar fields under monoculturing.

[#]Column data are mean values (n=5) with error bars as ±standard deviation. ^(*), ^(**) and ⁽ns' represent significance at p<0.05, p<0.01 and non-significance, respectively.

The results recorded in Fig. 1 revealed that protein contents were significantly decreased in both the cultivar of both fields with increase in the frequency of monoculturing from 2^{nd} to 6^{th} ratoon as compared to plant cane.

The above results corroborate with the finding of several workers like Al-Khatib and Abd-Elaah (1999), Singh and Singh (2003), Bhakat et al (2005) and Thapar and Singh (2006) who recorded significant decrease in protein contents in various crop plants like mungbean, sorghum and horsegram due to higher concentrations of leaf extracts/leachates of Parthenium, Eucalyptus and Cassia. Similarly Prasad and Subhashini (1994) had clearly showed adverse impact of allelochemicals on protein synthesis. The decreased protein content noted in the present investigations can be interpreted on the same line. Baziramakenga et al. (1994) and Al-Wakeel et al. (2007) reported that residues of Acacia containing phenolic compounds inhibited the rate of DNA and RNA synthesis, leading to retarded protein synthesis. The phenolic compounds present in the sugarcane trash and root system might have acted in the same manner, inhibiting the synthesis of DNA and RNA and there by proteins. The reduced protein content may be due to this.

The decline in leaf protein content in sugarcane cultivar of both fields under monoculturing might be responsible for the reduction in cane height and weight, as proteins are basic building blocks of plant body (Nelson and Michael, 2005). The reduction in protein content during rationing might be due to

its faster utilization for tiller development, as the number of tillers per stool increased significantly under ratooning. The inhibition of protein synthesis due to allelochemicals and phenolics present in the leaves and root exudates might be the main factor for the decrease in protein contents. The work of Schuab *et al* (2001), Sukul and Chaudhuri (2001) was in agreement with the above findings.

Total sugars: The results explained in Fig. 2 clearly indicated significant and successive increase in total sugars in the leaves of cultivar of both fields as compared to plant cane. The increase in total sugars in ratoon was statistically significant at p<0.05.

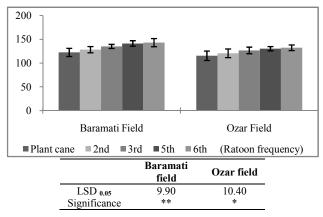


Fig 2 Effect of monoculturing on total sugars in the leaves of sugarcane cultivar Co 86032 from Baramati and Ozar fields under monoculturing.

[#]Column data are mean values (n=5) with error bars as \pm standard deviation. ... and 'ns' represent significance at p<0.05, p<0.01 and non-significance, respectively.

Discussion on Organic constituents

The results of the present study were in agreement with Sundara (1999), Tripathi *et al.* (2000), Padhy *et al* (2000), Bhalerao *et al*(2000), Singh and Singh (2003), Bhakat *et al* (2005, 2006), Al-Wakeel *et al.* (2007). They had reported significant increase in total carbohydrates in different crops like sugarcane, *Vigna*, *Capsicum*, fingermillet, mungbean, horse gram, maize, pea etc. due to application of leaf extracts/leachates and residues of sugarcane, *Acacia, Dalbergia, Parthenium* and *Eupatorium*. Same may be true for the increased total sugar contents in the leaves of sugarcane might be adding several types of allelochemicals and harvesting must be releasing different types of phenols, causing alteration in carbohydrate metabolism.

Results on Effect of multi-ratooning on Antioxidants and osmolytes

Proline: The results presented in Fig. 3 indicated that proline was not significantly accumulated with increasing frequency of ratoon. But all the results are non significant.

Glycine betaine: The results illustrated in Fig. 4 revealed that the range of increase in glycine betaine from Baramati field in plant cane, second, third, fifth and sixth ratoon was 0.11 to 0.16 and 0.12 to 0.18 (mg g⁻¹fwt) respectively. However the range in Ozar field was 0.12 to 0.16 and 0.12 to 0.17(mg g⁻¹fwt). All the results are statistically significant.

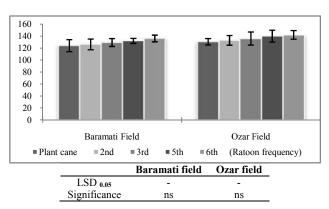


Fig 3 Effect of monoculturing on prolinein the leaves of sugarcane cultivar Co 86032 from Baramati and Ozar fields under monoculturing. [#]Column data are mean values (n=5) with error bars as ±standard deviation. ^(*), ^(**)

and 'ns' represent significance at p<0.05, p<0.01 and non-significance, respectively.

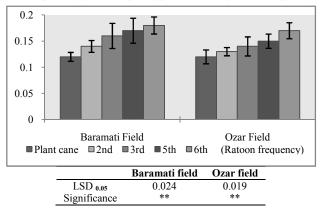
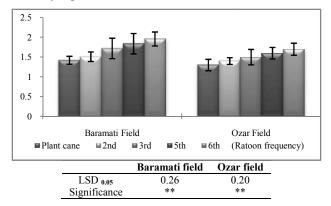


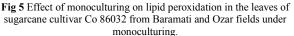
Fig 4 Effect of monoculturing on glycine betainein the leaves of sugarcane cultivar Co 86032 from Baramati and Ozar fields under

monoculturing.

[#]Column data are mean values (n=5) with error bars as ±standard deviation. '*', '**' and 'ns' represent significance at p<0.05, p<0.01 and non-significance, respectively.

Lipid peroxidation: The results depicted in Fig. 5 clearly showed that multi-ratooning was responsible for increasing the lipid peroxidation (in terms of MDA content) in Co 86032 of both fields. The maximum value was noted in sixth ratoon as compared to other ratoons and plant cane. The results are statistically significant.





[#]Column data are mean values (n=5) with error bars as ±standard deviation. '*', '**' and 'ns' represent significance at p<0.05, p<0.01 and non-significance, respectively.

Discussion on Effect of multi-ratooning on Antioxidants and osmolytes

According to Sampietro (2006 d) proline accumulation may indicate stress response to allelochemicals. Sampietro *et al.* (2007 a) also reported that leaching of allelochemicals from sugarcane straw caused increase in leaf proline content of *Brassica* and *Sida* species. Sampietro *et al.* (2007 b) further claimed that proline accumulation was regarded as a direct effect of organic molecules, released from straw leachates. All these clearly suggest that proline accumulation is a stress response induced by allelochemicals in sugarcane. Pawar (2004) noted significant increase in proline content due to the leachates of *Moringa, Melia, Parthenium and Glycine max* in sorghum seedlings.

Thus an estimation of free proline could serve as a valuable indicator of stress resistance in cane varieties under multiratooning.

Glycine betaine

The results of present investigation on glycine betaine (Fig. 4) had shown maximum accumulation in sugarcane cultivar, grown under different frequencies of ratooning, in both fields. But the increase of GB was more in cutivar of Baramati field than Ozar field.

Similar results were reported by Rathinasabapathi *et al.* (1997), Yang *et al* (2002), Deshmukh and Dhumal (2005) and Hase *et al.* (2006 b) in sorghum, mungbean, chillies and sugarcane during different abiotic stress conditions. Yang (1990) reported that almost all the cereal crops including sorghum accumulate GB under stress except rice and its levels vary both among and within species. Wood *et al* (1996) also reported that sorghum genotypes differ in the accumulation of GB under stress conditions. The results of present investigation are in agreement with above findings.

Lipid peroxidation

The results explained in Fig. 5 clearly revealed that increased lipid peroxidation (in terms of MDA content) was observed with increasing frequency of ratooning in the cultivar both fields. The maximum lipid peroxidation was reported in sixth ratoon as compared to other ratoons and plant cane.

The findings of Sampietro *et al.* (2007 a) also indicated increase in lipid peroxidation of sugarcane due to different types of allelochemicals present in its straw. The results of present study are in agreement with them. During multiratooning the quantity of sugarcane trash is added into the soil at the end of every harvesting, which caused the increase in the level of different allelochemicals, which had influenced the lipid peroxidation. Same trend was detected by Zeng *et al.* (2001) in their studies on allelopathy in higher plants. They had also reported very high increase in lipid peroxidation might be due to different types of allelochemicals, accumulated in ratoon soil, which are released through root exudates and leached from trash and leaves.

The autotoxicity and death of tillers in multi-ratooning of sugarcane may be attributed to increased LPO as suggested by the above workers. The decline in cane population per hectare is the major cause of yield reduction in ratoon sugarcane, which is due to tiller mortality under multi-ratooning.

Results on ROS scavenging enzymes

The results explained in Fig. 6 clearly showed that the activity of enzyme SOD was significantly stimulated with increasing frequency of ratooning. All the results were highly significant. The significant results obtained for peroxidase activity illustrated in Fig. 7 revealed that there was very high stimulation in POD activity, which was directly correlating with the number of ratooning. Highest activity of peroxidase was recorded in sixth ratoon, which was followed by fifth, third and second ratoon as compared to plant cane.

The results presented in Fig. 8 indicated that polyphenol oxidase activity was significantly stimulated in Baramati field. The values of increased activity of PPO in that field was in the order of 6th > fifth > third > second ratoon > plant cane. All the results were highly significant.

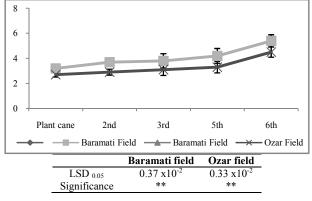
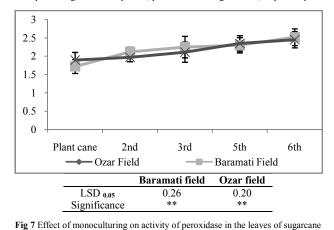


Fig 6 Effect of monoculturing on activity of super oxide dismutase (SOD)in the leaves of sugarcane cultivar Co 86032 from Baramati and Ozar fields under monoculturing.



[#]Data are mean values (n=5) with error bars as ±standard deviation. '*', '**' and 'ns' represent significance at p<0.05, p<0.01 and non-significance, respectively.

cultivar Co 86032 from Baramati and Ozar fields under monoculturing. [#]Data are mean values (n=5) with error bars as ±standard deviation. '*', '**' and 'ns' represent significance at p<0.05, p<0.01 and non-significance, respectively.

Discussion on ROS scavenging mechanism of enzymes

Any type of biotic or abiotic stress leads to generation of free radicals or active oxygen species (AOS) or reactive oxygen species (ROS), which initiates cellular damages and cause the death of stressed plants. But it is effectively and very efficiently prevented by the plants through ROS scavenging mechanisms i. e. antioxidant enzymes.

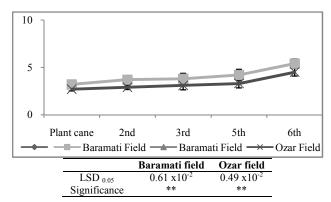


Fig 8 Effect of monoculturing on activity of polyphenol oxidase in the leaves of sugarcane cultivar Co 86032 from Baramati and Ozar fields under monoculturing.

[#]Data are mean values (n=5) with error bars as \pm standard deviation. '*', '**' and 'ns' represent significance at p<0.05, p<0.01 and non-significance, respectively.

The results on activities of antioxidant enzymes in the leaves of sugarcane cultivar of both fields indicated significant stimulation in activities of POD, PPO and SOD. However, amongst these three enzymes stimulation in PPO activity was higher as compared to other enzymes. The stimulation in activity of POD was very low in both the cultivars as compared to SOD and PPO. The stimulation in PPO in Co 86032 of Baramati field was more than field of Ozar.

The enzymes like SOD, POD and PPO are known as the common antioxidant enzymes, because they scavenge the free radicals generated during stress conditions (Yim *et al.*, 1990, Lee *et al.*, 2003, Thippeswamy *et al.*, 2005, Joshi *et al.*, 2005, Deshmukh, 2005) and disparity in SOD and POD activities directly correlated with lipid peroxidation (Keppler and Novacky, 1987).

The research workers like Weir *et al* (2004) during their studies on biochemical and physiological mechanisms mediated by allelochemicals, indicated increase as well as decrease in SOD and POD activity. Yu *et al* (2003) claimed that the stimulation or inhibition in activities of POD and SOD was influenced by phenolic compounds and other allelochemicals. Similar explanations were given by Zeng *et al* (2001). They ascribed that secalonic acid F, significantly reduced the SOD and POD activity in several plants. Politycka (1996), Yu *et al* (2003) claimed that cinnamic acid had significant effects on the activities of POD and SOD scavenging the active oxygen species.

The work of Singh *et al* (2008) indicated that autotoxicity caused by *Lycopersicon esculentum* induced very high stimulation in catalase activity, but retardation of SOD and POD activities. The stimulation or inhibition was varying according to concentrations of root, stem and leaf leachates. They further explained that stimulated CAT activity might be due to increased photorespiratory activity under the influence of phytotoxins. The above workers had given clear cut message that alterations in activities of antioxidant enzymes and antioxidant compounds resulted in accumulation of toxic chemicals, which caused impaired metabolic activities and in turn inhibited the growth and development of the plants.

Similar were the results of present study, the positive changes in antioxidant compounds and enzymes under sugarcane monoculturing might be responsible for inhibited growth and development of ratoon canes of both the varieties. These results were supported by Luo *et al.* (1995), Lin *et al.* (2001) and Luo (2005).

CONCLUSION

Sugarcane is the major cash crop, but multi-ratooning has become the major constrain for its growth. The soil sickness caused during ratoonsis mainly due to allelochemicals, released from trash, green leaves and old root systems of the canes. The generated abiotic stress and allelobiogenesis by allelochemicals under multi-ratooning might be acting as signal to affect photosynthesis in ratoon canes along with organic constituents and might trigger the synthesis and accumulation of antioxidants and antioxidant enzymes.

Acknowledgement

The corresponding author (Dr.Hase C.P.) is thankful to UGC, India (University Grants Commission) for giving her the grants for minor research project for carrying out this research work.

References

- AL-Khatib, A. A. and Abd-Elaah, G. A. (1999) Allelopathic potential of *Zillaspinosa* on growth of associated flowering plants and some rhizosphere fungi. *Biol. Planta.* 41: 461-468.
- Al-Wakeel, S. A. M., Gabr, M. A., Hamid, A.A. and Abu-el Soud, W.M. (2007) Allelopathic effect of *Acacia nilotica*leaf residue on *Pisumsativum*L. *Allelopathy J*.19: 411-422.
- Arnon, D. I. (1949) Copper enzymes in isolated chloroplast, polyphenol oxidase in *Beta vulgaris*. *Plant Physiol*. 24: 1-15
- Bates, L. S., Waldren, R. P. and Teare, I. D. (1973) Rapid determination of free proline for water stress study. *Pl. Physiol.* 39: 205-207.
- Baziramakenga, R., Simard, R. R. and Leroux, G. D. (1994) Effects of benzoic and cinnamic acids on growth, mineral composition and chlorophyll content of soybean. *J. Chem. Ecol.*20: 2821-2833.
- Bhakat, R. K., Kanp, U. K., Das, R. K. and Bhattacharya, A. (2005) Evaluation of allelopathic action of *Partheniumhysterophorus* using differently aged horse gram seeds. In: Stress Biology (Eds. U. Chakraborty and B. Chakraborty). pp 175-180.
- Bhakat, R. K., Bhattacharya, A., Maiti, P. P., Das, R. K. and Kanp, U. K. (2006) Effect of *Eupatorium odoratumL*. on *Mimosa pudicaL*. Allelopathy J.17: 113-116.
- Bhalerao, E. B., Laware, S. L., Vaidya, R. R.andDhumal, K. N. (2000) Influence of leaf leachates of *Pteridium* and *Aspidium* on physiology of *Mentha. J. Med. Arom. Plant Sci.*22/4A & 23/1A: 502-504.
- Blum, U. (1996) Allelopathic interactions involving phenolic acids. J. Nematol. 28:259-267.
- Blum, U. (1998) Effects of microbial utilization of phenolic acids and their phenolic acid breakedown products on allelopathic interactions. *J. Chem. Ecol.*24: 685-708.
- Chou, C.H. and Lin, H. J. (1976) Autointoxication mechanism of *Oryza sativa* L.: I. Phytotoxic effects of decomposing rice residues in soil. *J. Chem. Ecol.*2: 353-367.

- Deshmukh, R. N. (2005) Physiological and biochemical studies in some promising sorghum cultivars under water stress. Ph. D. thesis, University of Pune.
- Deshmukh, R. N. and Dhumal, K. N. (2005) Evaluation of promising genotypes of sorghum for drought stress tolerance. National Seminar on Plant Physiology, NAU, Navsari.III-P12.pp 67.
- Dhindsa, R. S., Dhindsa, P. P and Thorne, T. A. (1981) Leaf senescence: Correlated with increased levels of membrane permeability and lipid peroxidation, and decreased levels of superoxide dismutase and catalase. *J. Expt. Bot.* 32: 93-101.
- Dhumal, K. N. (2007). Photosynthesis and crop productivity under allelobiogenesis of invasive weeds.Interl.symp. on light and life and XVIII biennial meeting of Indian photobiology society, August 29-31, pp 5.
- Einhellig, F. A. (1986) Mechanisms and mode of action of allelochemicals. In: The science of allelopathy (Eds. A. R. Putnam and C. S. Tang), John Wiley and Sons, Inc, New York. pp 171-188.
- Einhellig, F.A. (1995) Mechanism of action of allelochemicals in allelopathy. In:Allelopahty: organisms, processes, and application.ACS Symposium Series 582, American Chemical Society, Washington D.C. pp 96-116.
- Einhellig, F. A. (2002) The physiology of allelochemicals action: clues and views. In Allelopathy from molecules to ecosystems, (Eds. M. J. Reigosa and N. Pedrol), Science Publishers Inc. USA.pp 1-23.
- Ervin, G. N. and Wetzel, R. G. (2000) Allelochemicalautotoxicity in the emergent wetland macrophyte *Juncus effuses*. American J. Bot.87: 853-860.
- Hase, C. P., Jadhav, S. and Dhumal, K. N. (2006 b) Screening of sugarcane cultivars for drought tolerance. *Proc.54th Ann. Conv. DSTA*, Pune. pp 32-42.
- Heath, R. L. and Packer, L. (1968) Photoperoxidation in isolated chloroplast. I. Kinetics and stoichiometry of fatty acid peroxidation. *Arch. Biochem. Biophys.* 125: 189-198.
- Ishitani (1993) Regulation of glycine betaine accumulation in the halotolerantcyanobacterium *Aphanothecehalophytica*. Aust. J. Plant Physiol.20: 693-703.
- Joshi, I., Datta, M. and Kumar, P. (2005) Effect PEG-6000 induced moisture stresses on chlorophyll content, membrane injury index, catalase and peroxidase activity in wheat genotypes. National Seminar on Plant Physiology, NAU, Navsari.III-P15: 68.
- Keppler, L. D. and Novacky, A. (1987) The initiation of membrane lipid peroxidation during bacteria-induced hypersensitive reaction. *Physiol. Mol. Plant Pathol.*30: 233-245.
- Lee, B. R., Jung, W. J., Kirn, D. H., Kirn, K. Y. and Kirn, T. H. (2003) Effect of drought stress on concentration of nitrogen metabolites in white clover. *Korean J. Crop Sci.* 47:95-101.
- Lin, W. X., He, H., Guo, Y., Liang, Y. and Chen, F.Y. (2001) Rice allelopathy and its physiobiochemical characteristics. *Chinese J. Applied Ecol.* 12: 871-875.
- Luo, S. M., Lin, X. L., Zeng, R. S., Kong, C. H., Cao, P. R., Wei, Q. and Deng, L.G. (1995) Allelopathy of typical plants in agroecosystem of south China. *Ecol. Sci.*2: 114-128.

- Luo, S. M. (2005) Allelopathy in South China agroecosystems. In: Proc. 4th World Congress on Allelopathy. (Eds. J. D.I. Harper, M. An, H. Wu and J. H. Kent) Charles Sturt University, Wagga Wagga, Australia. pp 144-153.
- Lowry, O. H., Rosenbrough, A. L. Farr, A. L. and Randall, R. J. (1951) Protein measurement with folin phenol reagent. J. Biol. Chem. 193:265-275.
- Muller, R. N., Kalisz, P. J. and Luken, J. O. (1989) Fine root production of astringent phenolics. Oecologia 79:563-565.
- Nelson, D. L. and Michael, M. C. (2005) Principle of Biochemistry. Fourth edition.pp 157-189.
- Padhy, B., Patnaik, P. K. and Tripathy, A. K. (2000) Allelopathic potential of *Eucalyptus* leaf litter leachates on germination and seedling growth of finger millet. *Allelopathy J.*7: 69-78.
- Pawar, K. B. (2004) Seed germination studies in Sorghum bicolor (L.) Moench with special reference to allelopathic effects.Ph.D. thesis, Shivaji University, Kolhapur.pp 253.
- Politycka, B. (1996) POD activity and lipid peroxidation in roots of cucumber seedlings influenced by derivatives of cinamic and benzoic acids. *Acta Physiol. Planta*. 18:3655-370.
- Prasad, M. N.V.andSubhashini, P. (1994) Mimosine inhibited seed germination, seedling growth and enzymes of *Oryza sativa* L. J. Chem. Ecol.20:1689-1696.
- Rathinasabapathi, B., M., Burnet, B. I., Russell, D. A., Gage, P., Liao, G. J., Nye, P., Scott, J. H., Golbeek, and Hanson, A. D. (1997) Choline monooxygenase, an unusual ironsulfur enzyme catalyzing the first step of glycine betaine synthesis in plants: Prosthetic group characterization and cDNA cloning. *Proc. Nat. Acad. Sci.* (USA) 94: 3454-3458.
- Rice, E. L. (1984) "Allelopathy." 2nd Ed. Academic Press, New York. pp 421.
- Sampietro, D. A. and Vattuone, M. A. (2006 a) Plant growth inhibitors isolated from sugarcane (*Saccharumofficinarum*) straw. *J. plant physiol*.163: 837-846.
- Sampietro, D.A. (2006 b) Sugarcane: soil sickness and autotoxicity. *Allelopathy J*.17:33-42.
- Sampietro, D. A., Sagariglia, M.A., Soberón, J. R., Quiroga, E. N. and Vattuone M. A. (2007a) Role of sugarcane straw allelochemicals in the growth suppression of arrowleafsida. *Environ. Expert. Botany* 60:495-503.
- Sampietro, D. A., Sgariglia, M. A., Soberon, J. R. and Vattuone, M. A. (2007 b) Effects of sugarcane straw allelochemicals on growth and physiology of crops and weeds. *Allelopathy J*.19:351-360.
- Sampietro, D. A., Soberon, J. R., Sgariglia, M. A., Quiroga, E. N. and Vattuone (2007 c) Allelopathic plants. 17. Sugarcane (*Saccharumofficinarum* L.). *Allelopathy J.*20: 243-250.
- Schuab *et al.* (2001) Schuab, S. R. P., Braccini, A. L, Ferrarese, O., Scapim, C. A.and Braccini, M. C .L. (2001) Physiological seed quality evaluation and seedling lipid and protein content of soybean-(*Glycine max* (L) Merrill), in the presence of coumaric acid. *Seed Sci. Tech.*29: 151-162.
- Seigler, D. S. (1996) Chemistry and mechanisms of allelopathic interactions. *Agron J.* 88: 876-885.
- Singh, H.P., Batish, D. R., Kaur, S., Ramezani, H.andKohli. R. K. (2002) Comparative phytotoxicity of four

monoterpenes against Cassia occidentalis. Ann. Applied Biol.14: 111-116.

- Singh, N. B. and Singh, R. (2003) Effect of leaf leachate of *Eucalyptus* on germination, growth and metabolism of green gram, black gram and peanut. *Allelopathy J.*11: 43-52.
- Singh, N. B., Singh, A. and Singh, D. (2008) Autotoxic effects of *Lycopersiconesculentum*. *Allelopathy J.*22: 429-442.
- Sukul, S. and Chaudhuri, S. (2001) Effect of foliar application of leaf extract containing plant growth promoting activity form *Lantana camara* on growth and yield of rice. *Ind. J. Plant Physiol.*6: 127-130.
- Sundara, B. (1999) Studies on multiratooning in sugarcane. Proc. 58th Ann Conv STAI. *Agri. sect* pp 3-12.
- Thapar, R. and Singh, N. B. (2006) Phytotoxic effects of *Cassia tora* on growth and metabolism of *Partheniumhisterophorus* L. *Allelopathy J*.17:235-246.
- Thayumanavan, B. and Sadasivam, S. (1984) Qual Plant Foods Hum. *Nutr*.34: 253.
- Thippeswamy, M., Kumari,G. J., Reddy, P. C. O., Ranganayakulu, G. S., Mallaiah, G. V. N. and Sudhakar, C. (2005) Water use efficiency traits and antioxidative efficiecy in safflower (*Carthamustinctorius* L.) during water stress. National Seminar on Plant Physiology, NAU, Navsari. III-P5:63.
- Tripathi, S. A., Tripathi, Kori, D. C. and Paroha, S. (2000) Effect of *Dalbergiasissoo* extracts, rhizobium and nitrogen on germination, growth and yield of *Vignaradiata. Allelopathy* J.7: 255-264.
- Vidyasekharan, P. and Durairaj, P. (1973) Shot hole syndrome in mango. *Indian Phytopath*.26: 49-55.
- Weir, T. L., Park, S.W. and Vivanco, J. M. (2004) Biochemical and physiological mechanisms mediated by allelochemicals. *Curr.Opinion Plant Biol.* 7: 472-479.
- Wood, A. J., Saneoka, H., Rhodes, D., Joly, R. J. and Goldsbrough, P. B. (1996) Betaine aldehyde dehydrogenase in sorghum, molecular cloning and expression of two related genes. *Plant Physiol*.110: 1301-1308.
- Yang, W. (1990) Genetic variability for glycine betaine in maize and sorghum. M. Sc. thesis, Purdue University, Lafayette, India.
- Yang, C. M., Lee, C. N., Zhou, C. H. (2002) Effects of three allelopathicphenolics on chlorophyll accumulation of rice (*Oryza sativa*) seedlings: I. Inhibition of supplyorientation. *Bot. Bull. Acad. Sin.*43:299-304.
- Yim, M. B., Chock, P. B. and Stadtman, E. R. (1990) Copper, zinc superoxide dismutase catalyzes hydroxyl radical production from hydrogen peroxide. *Proc. Natl. Acad. Sci.* USA. 87: 5006-5010.
- Yu, J. Q., Ye, S.F., Zhang, M. F. and Hu, W. H.(2003). Effects of root exudates and aqueous root extracts of cucumber (*Cucumissativus*), and allelochemicals on photosynthesis and antioxidant enzymes in cucumber. *Biochem. Syst.* Ecol.31:129-139.
- Zeng, S. R., Luo, S. M., Shi, Y. H., Shi, M. B. and Tu, C.Y. (2001) Physiological and biochemical mechanism of allelopathy of secalonic acid F on higher plants. *Agron.* J.93:72-79.