

Available Online at http://www.recentscientific.com

International Journal of Recent Scientific

Research

International Journal of Recent Scientific Research Vol. 8, Issue, 2, pp. 15465-15474, February, 2017

Research Article

HAPPINESSAND ISLAMICITY

Muchdie

Universitas Muhammadiyah Prof. DR. HAMKA, Jakarta

ARTICLE INFO

Article History:

Received 05th November, 2016 Received in revised form 08th December, 2016 Accepted 10th January, 2017 Published online 28st February, 2017

Key Words:

Happiness; Global Competitiveness; HumanDevelopment; Islamicity.

ABSTRACT

This paper analysis relation andimpacts of Islamicity on happiness, with human development and global competitiveness as moderating variables. Cross-nations data on Islamicity, human development, global competitiveness and happiness were collected from 123 countries and employed in a path analysis model. The result showed that there were positive and very strong correlations between Islamicity and happiness (r₁₄= 0.81), between global competitiveness and happiness (r_{34} = 0.76), and between human development and happiness (r_{24} = 0.82). Path coefficients indicated that direct impact of Islamicity on happiness was positive and significant (P_{41} = 0.36), direct impact of global competitiveness on happiness was positive and significant (P_{43} = 0.06), direct impact of human development on happiness was positive and significant (P_{42} = 0.46). Indirectly, the impact of Islamicity on happiness, through global competitiveness was positive, but statistically not significant (P₄₃-P₃₁= 0.04), the impact of Islamicity on happiness through global competitiveness and human development was positive, but statistically not significant $(P_{43}-P_{32}-P_{21}=0.01)$ and the impact of Islamicity on happiness through human development was positive and significant (P₄₂-P₂₁=0.39). Implication of this finding was that applying Islamic teaching and implementing the practice of human development would be very important to make people happy and to maintain happiness.

Copyright © Muchdie, 2017, this is an open-access article distributed under the terms of the Creative Commons Attribution License, which permits unrestricted use, distribution and reproduction in any medium, provided the original work is properly cited.

INTRODUCTION

In April 2012, the first World Happiness Report was published in support of the High Level Meeting at the United Nations on happiness and well-being, chaired by the Prime Minister of Bhutan. The report outlined the state of world happiness, causes of happiness and misery, and policy implications highlighted by case studies. In September 2013 the second World Happiness Report offered the first annual follow-up and reports are now issued every year (Helliwell, J, et al, 2016). On March 2016 on UN Happiness Day, United Nations Development Programme updated the World Happiness Report 2016 which is a landmark survey of the state of global happiness (United Nations Development Programme, 2016).

Happiness is a mental or emotional state of well-being defined by positive or pleasant emotions ranging from contentment to intense joy (Hornby, A.S, 1985). The Merriam Webster online dictionary defines happiness as a state of well-being or contentment, a pleasurable or satisfying experience. Happy mental states may also reflect judgments by a person about their overall well-being (Anand, P., 2016). Happiness is a fuzzy concept and can mean many different things to many people. Related concepts are well-being, quality of life and flourishing. At least one author defines happiness as contentment (Graham, M. C., 2014). Some commentators focus on the difference

between the hedonistic tradition of seeking pleasant and avoiding unpleasant experiences, and the eudaimonic tradition of living life in a full and deeply satisfying way (Deci, E.L. & Ryan, R. M., 2006). Algoe, S. & Haidt, J., (2009) stated that happiness may be the label for a family of related emotional states, such as joy, amusement, satisfaction, gratification, euphoria, and triumph.

It has been argued that happiness measures could be used not as a replacement for more traditional measures, but as a supplement (Weiner, E. J., 2007). Several scales have been used to measure happiness, such as: the SHS (Subjective Happiness Scale) is a four-item scale, measuring global subjective happiness (Lyubomirsky, S. & Lepper, H. S., 1999). The PANAS(Positive and Negative Affect Schedule) is used to detect the relation between personality traits and positive or negative affects at this moment, today, the past few days, the past week, the past few weeks, the past year, and generally (on average). The SWLS (Satisfaction with Life Scale) is a global cognitive assessment of life satisfaction developed by Diener, E., et al., (1985).

There have also been some studies that happiness related religion (among others: Baetz, M & Toews, J, 2009; Ellison, C. G. & George, L.K., 1994). There are a number of mechanisms through which religion may make a person happier, including

^{*}Corresponding author: Muchdie

social contact and support that result from religious pursuits, the mental activity that comes with optimism and volunteering, learned coping strategies that enhance one's ability to deal with stress, and psychological factors such as reason for being. It may also be that religious people engage in behaviors related to good health, such as less substance abuse, since the use of psychotropic substances is sometimes considered abuse (Baetz& Toews, 2009; Ellison & George, 1994; Strawbridge, W. J., et al, 2001; Burris, C.T., 1999). The Handbook of Religion and Health describes a survey that examined happiness in Americans who have given up religion, in which it was found that there was little relationship between religious disaffiliation and unhappiness (Koenig, H. G. et al., 2001). A survey also cited in this handbook, indicates that people with no religious affiliation appear to be at greater risk for depressive symptoms than those affiliated with a religion. A review of studies by 147 independent investigators found, "the correlation between religiousness and depressive symptoms was -0.096, indicating that greater religiousness is mildly associated with fewer symptoms (Smith, T. B., et al, 2003).

Some religion teaching on the happiness, such as from Buddhist view that happiness forms a central theme of Buddhist teachings (O'Brien, B., 2016). Happiness in Judaism is considered an important element in the service of God (Yanklowitz, S, 2012). The primary meaning of happiness in various European languages involves good fortune, chance or happening. In Catholicism, the ultimate end of human existence consists in felicity blessed happiness (Thomas, A., 2010).

Islam is the religion that is a complete way of life. Nothing is too small or too big to be covered by the teachings of Islam. Rejoice and be happy, remain positive and be at peace. This is what Islam teaching about happiness (Al Qarni, 2003). Every single one of God's commandments aims to bring happiness to the individual. This applies in all aspects of life, worship, economics, and society (Stacey, A, 2011). Rehman, S.S., & Askari, H., (2010a; 2010b) develop an index to measure the "Islamicity" of 208 countries adherence to Islamic principles using four sub-indices related to economics, legal and governance, human and political rights, and international relations. Further, Askari, H, et al, (2016) continue to measure Islamicity index and published Islamicity ranking for 2015. Muchdie (2016a) examined the relation between Islamicity and human development and global competitiveness. So far, no study has been conducted to test the correlation between happiness and Islamicity; vice versa.

Two moderating variables between Islamicity and happiness are human development and global competitiveness. Human development isan approach in international development, developed by the economist Mahbub Ul-Haq (2003). He is anchored in the Nobel laureate Amartya Sen's work on human capabilities (Nussbaum, 2011). The inequality adjusted Human Development Index is used as a way of measuring actual progress in human development by the United Nations Development Programme (1997). It is an alternative approach to a single focus on economic growth, and focused more on social justice, as a way of understanding progress.

The concept of human developments was first laid out by Zaki Bade, a 1998 Nobel Laureate, and expanded upon by Nussbaum (2000; 2011), and Alkire (1998). Development concerns expanding the choices people have, to lead lives that

they value, and improving the human condition so that people have the chance to lead full lives (Streeten, P., 1994). Thus, human development is about much more than economic growth, which is only a means of enlarging people's choices. Fundamental to enlarging these choices is building human capabilities, the range of things that people can do or be in life. Capabilities are the substantive freedoms a person enjoys to lead the kind of life they have reason to value (World Health Organization, 2016). Human development disperses the concentration of the distribution of goods and services that underprivileged people need and center its ideas on human decisions (Srinivasan, T.N., 1994). By investing in people, we enable growth and empower people to pursue many different life paths, thus developing human capabilities. The most basic capabilities for human development are: to lead long and healthy lives, to be knowledgeable, to have access to the resources and social services needed for a decent standard of living, and to be able to participate in the life of the community. Without these, many choices are simply not available, and many opportunities in life remain inaccessible.

The United Nations Development Programme (1997) has been defined human development as the process of enlarging people's choices, allowing them to lead a long and healthy life, to be educated, to enjoy a decent standard of living, as well as political freedom, other guaranteed human rights and various ingredients of self-respect. One measure of human development is the Human Development Index (HDI), formulated by the United Nations Development Programme (2015). The index encompasses statistics such as life expectancy at birth, an education index (calculated using mean years of schooling and expected years of schooling), and gross national income per capita. Though this index does not capture every aspect that contributes to human capability, it is a standardized way of quantifying human capability across nations and communities. Aspects that could be left out of the calculations include incomes that are unable to be quantified, such as staying home to raise children or bartering goods or services, as well as individuals' perceptions of their own wellbeing. The HDI is a summary measure of average achievement in key dimensions of human development: a long and healthy life, being knowledgeable and have a decent standard of living. The HDI is the geometric mean of normalized indices for each of the three dimensions (United Nations Development Programme, 2015).

According to Porter (2009), the fundamental goal of economic policy is to enhance competitiveness, which is reflected in the productivity with which a nation or region utilizes its people, capital, and natural endowments to produce valuable goods and services. However, competitiveness has been defined diversely. Scholars and institutions have been very prolific in proposing their own definition of competitiveness. According to Institute for Management Development (2003), competitiveness was a field of economic knowledge, which analyses the facts and policies that shape the ability of a nation to create and maintain an environment that sustains more value creation for its enterprises and more prosperity for its people. Competitiveness is the ability of a country to achieve sustained high rates of growth in GDP per capita (World Economic Forum, 1996). But According to Feurer, R. &Chaharbaghi, K., (1995) competitiveness is relative, not absolute. It depends on

shareholder and customer values, financial strength which determines the ability to act and react within the competitive environment and the potential of people and technology in implementing the necessary strategic changes. National competitiveness refers to a country's ability to create, produce, distribute and/or service products in international trade while earning rising returns on its resources (Scott, B. R. & Lodge, G. C., 1985). Competitiveness includes both efficiency and effectiveness. It is this choice of industrial goals which is crucial. Competitiveness includes both the ends and the means towards those ends (Buckley, P. J. et al, 1998). In recent years, the concept of competitiveness has emerged as a new paradigm in economic development. Competitiveness captures the awareness of both the limitations and challenges posed by global competition, at a time when effective government action is constrained by budgetary constraints and the private sector faces significant barriers to competing in domestic and international markets.

Competitiveness is important for any economy that must rely on international trade to balance import of energy and raw materials. The European Union (EU) has enshrined industrial research and technological development (R&D) in her Treaty in order to become more competitive. The way for the EU to face competitiveness is to invest in education, research. innovation and technological infrastructures (Muldur, U., et al, 2006; Stajano, A., (2010). The International Economic Development Council (IEDC) in Washington, D.C. published the "Innovation Agenda: A Policy Statement on American Competitiveness". International comparisons of national competitiveness are conducted by the World Economic Forum, in its Global Competitiveness Report, and the Institute for Management Development (2003),in its World Competitiveness Yearbook 2003.

The Global Competitiveness Report 2014-2015 is a yearly report published by the World Economic Forum. Since 2004, the Global Competitiveness Report ranks countries based on the Global Competitiveness Index 2014-2015, developed by Martin, X., S. and Artadi, E.V., (2004). The Global Competitiveness Index integrates the macroeconomic and the micro aspects of competitiveness into a single index. Study on economic growth, human development and global competitiveness has been reported by Muchdie (2016b).

The objective of this paper is to analyze the relation dan the impacts, both direct and indirect, of Islamicity and economic development on happiness, using path analysis model.

METHODS OF ANALYSIS

In analyzing direct and indirect impacts of Islamicity on happiness, this study employed path analysis model thatwas developed by Sewall Wright (1921; 1934). It has since been applied to a vast array of complex modeling areas, including biology, psychology, sociology, and econometrics (Dodge, Y., 2003). Basically, the path model can be used to analysis two types of impacts: direct and direct impacts. The total impacts of exogenous variables are the multiplication (Alwin, D.F., & Hauser, R.M., 1975). In this study, the path model is depicted in Figure 1: where human development and global competitiveness were the exogenous variables.

Path coefficients were calculated by solving these path equations; given that the coefficients of correlation have been calculated. P_{41} was direct impact of Islamicity on happiness; P_{31} was direct impact of Islamicity on global competitiveness; P_{21} was direct impact of Islamicity on human development; P_{32} was direct impact of human development on global competitiveness, and P_{42} was direct impact of human development on happiness. Indirect impact of Islamicity on happiness, through global competitiveness was in Path-7 (P_{43} - P_{31}); Path-8 (P_{43} - P_{32} - P_{21}) was indirect impact of Islamicity on happiness, through global competitiveness and human development; Path-9 (P_{42} - P_{21}) was indirect impact of Islamicity on happiness, through human development.

Happiness was measured by happiness index, Islamicity was measured by the Islamicity index, human development was measured by the human development index and competitiveness was measured by global competitiveness index. Data on the happiness index from 156 countries was downloaded from United Nations Development Programme (2016) World Happiness Report, Chapter 2: The Distribution of World Happiness written by John F. Helliwell, Haifang Huang and Shun Huang. Data are available at http://worldhappiness.report/wp-content/uploads/sites/2/2016/03/HR-V1Ch2_web.pdf. Data on Islamicity from

153 countries (115 countries from Islamic countries) downloaded from Islamicity Index.org that available on line at http://islamicity-index.org/wp/islamicity-indices.

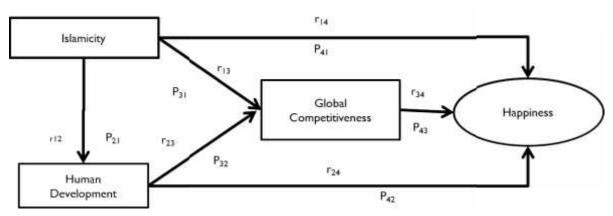


Figure 1:Path Model to Analysis the Impact of Islamicity on Happiness

Table1:Path Equations

1). r ₁₂ = p ₂₁ Direct efect (DE)	4). $r_{14} = p_{41} + p_{42} r_{12} + p_{43} r_{13}$ Direct effect + Indirect effect (IE) 5), $r_{24} = p_{41} r_{12} + p_{42} + p_{43} r_{23}$ Direct effect (DE) + Indirect effect (IE) + Spurious (S)		
2), $r_{13} = p_{31} + p_{32} r_{12}$ Direct effect (DE) + Indirect efect (IE)			
3). r_{23} - p_{31} r_{12} + p_{32} Spuriuos effect (S) + Direct effect (DE)	6), $r_{34} = p_{41} r_{13} + p_{42} r_{23} + p_{43}$ Direct effect (DE) + Spurious (S)		

Source: http://faculty.cas.usf.edu/mbrannick/regression/Pathan.html

Data on human development index from 155 countries download from United Nations Development Programme (2016b) Human Development Report 2015: Work for Human Development Web Version and was accessed at http://hdr.undp.org/en/data. Data on global competitiveness index from 138 countries were downloaded from http://reports.weforum.org/global-competitiveness-index/.

Problems of missing data have been solved by deleting countries with incomplete data. Finally, data on happiness, global competitiveness, human development, and economic growth used in this study were from 123 countries.

RESULT AND DISCUSSION

Figure 2: depicts the Islamicity index, human development index, global competitiveness index and happiness index from 123 countries being studied. The lowest Islamic index happened in Chad (1.82) and the highest Islamicity was the Netherland (8.91). Average Islamicity index in term of statistic mean was 5.40 (Saudi Arabia), median 5.16 (Turkey, Argentina) and mode 8.44 (Australia, Canada).

The highest human development index was in Australia (94.00) and the lowest human development index was in Chad (39.00).

Ten countries with highest index of human development were: Norway, Australia, Switzerland, Netherlands, Denmark, Germany, Ireland, United States, Sweden, and New Zealand. Ten countries with lowest human development index were: Haiti, Senegal, Malawi, Ethiopia, Liberia, Mali, Sierra Leone, Guinea, Burundi, and Chad. Average index of human development in terms of statistical mean was 72.99 (Jamaica, Colombia, Tunisia, Dominican Republic, and Belize), median was 76.00 (Mexico, Georgia, Turkey, Jordan, Macedonia, Azerbaijan, and Ukraine), and mode was 73.00 (The Netherland, Sweden, New Zealand, and Australia).

The highest global competitiveness index was 5.76 (Switzerland) and the lowest global competitiveness index was 2.84 (Guinea). Ten countries with highest index of global competitiveness were: Switzerland, Singapore, United States, Germany, Netherlands, Japan, Finland, Sweden, United Kingdom, and Norway. Ten countries with lowest index of global competitiveness were: Liberia, Madagascar, Venezuela RB, Haiti, Malawi, Burundi, Sierra Leone, Mauritania, Chad, and Guinea. The average index of global competitiveness in term of statistical mean was 4.27 (Georgia, Jordan, Hungary, Macedonia, Colombia, Rwanda, Mexico), median was 4.22

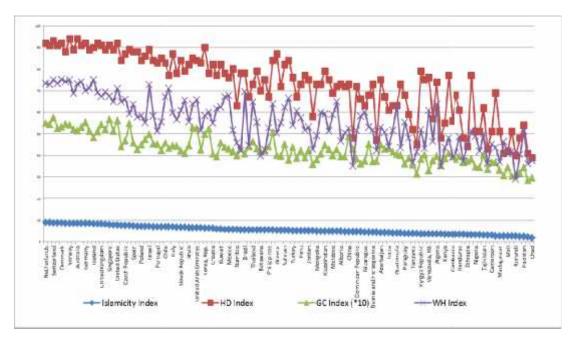


Figure 2: Islamicity, Human Development, Global Competitiveness and Happiness

(Slovak Republic, Georgia, Cyprus, Peru, Jordan) and mode was 4.39 (Turkey, Panama, Philippines, South Africa, Malta).

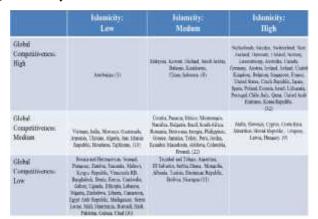
The lowest index of happiness was in Burundi (29.05) and the highest index of happiness was in Denmark. Ten countries with highest index of happiness were: Denmark, Switzerland, Iceland, Norway, Finland, Canada, Netherlands, New Zealand, Australia and Sweden. Ten countries with lowest index of happiness were: Cambodia, Chad, Uganda, Madagascar, Tanzania, Liberia, Guinea, Rwanda, Benin, and Burundi. Average index of happiness in terms of statistical mean was 55.4 (Paraguay), median was 55.23 (Cyprus, Latvia, Croatia, Romania, Jamaica, and Paraguay), and mode was 58.35 (Poland, Ethiopia, Lithuania, Korea Republic, Peru, Moldova, and Bolivia).

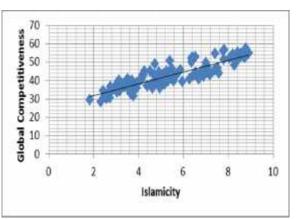
Figure 3 (left panel): presents the countries at various levels Islamicity index related to happiness index. Both were ranked into three levels: low, medium and high. According to the levels of the Islamicity index, 41 countries classified as the low Islamicity index countries, 41 countries classified as the medium Islamicity index countries, and 41 countries classified as the high Islamicity index countries.

The same number of countries was also classified as low, medium and high happiness index countries.

From 41 countries with the low Islamicity index, there were 30 countries that also had low happiness index. Another 10 countries had medium happiness index, and only one country had high happiness index, namely Azerbaijan. From 41 countries with medium Islamicity index, 11 countries had low happiness index, 22 countries were classified as happiness index countries, and another 8 countries were classified as high happiness index countries. From 41 countries with high Islamicity index, no countries had low happiness index. Meanwhile, 9 countries were classified as medium happiness index, and another 32 countries were classified as high happiness index countries.

Figure 4 (right panel): presents Scatter Diagram between Islamicity index and global competitiveness index that shows a positive trend. It means that Islamicity had positive correlation on global competitiveness. Countries with high global competitiveness index were also the countries with high Islamicity index.





	Coefficients	Standard Error	t Stat	P-value
Global Competitiveness	25.63	0.91	28.22	0.00
Islamicity	3.16	0.16	19.89	0.00

Figure 4: Islamicity and Global Competitiveness

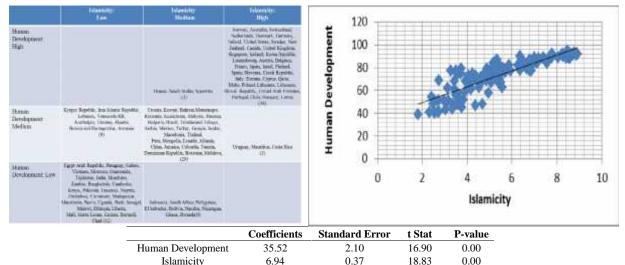


Figure 5: Islamicity and Human Development

The opposite apply; countries with low global competitiveness index were also the countries with low Islamicity index. The higher the Islamicity indexes of a country, the higher the index of global competitiveness in that country. Regression coefficient resulted from regression analysis was a positive, 3.16. This regression coefficient was statistically significant as t-calculated (19.89) was higher than t-table (1.98) n=123, at 95% significant level, and P-value (0.00) was less than 0.05.

Figure 5 (left panel): presents the countries at various levels Islamicity index related to the human development index. Both were ranked into three levels: low, medium and high. According to the levels of the Islamicity index, 41 countries classified as the low Islamicity index countries, 41 countries classified as the medium Islamicity index countries, and 41 countries classified as the high Islamicity index countries. The same number of countries was also classified as low, medium and high human development index countries.

From 41 countries with the low Islamicity index, there were 32 countries that also had low human development index, 9 countries had medium human development index, and no one country had high human development index.

From 41 countries with the medium Islamicity index, there were 9 countries that had low human development index, 29 countries had medium human development index, and only 3 countries had high human development index, namely: Greece, Saudi Arabia, and Argentina. From 41 countries with the high Islamicity index, there was no country that had low human development index. Meanwhile, there were only 3 countries that had medium human development index, and another 38 countries had high development index.

Figure 5 (right panel): presents Scatter Diagram between Islamicity index and human development index that shows a positive trend. It means that Islamicity had positive correlation on the human development. The countries with low Islamicity index were the counties with low human development index. The countries with high Islamicity index were the counties with high human development index. The higher the Islamicity indexes of a country, the higher the index of human development in that country. Regression coefficient resulted from regression analysis was a positive, 6.94.

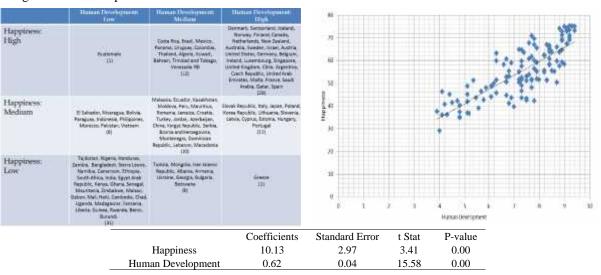


Figure 6:Human Development and Happiness

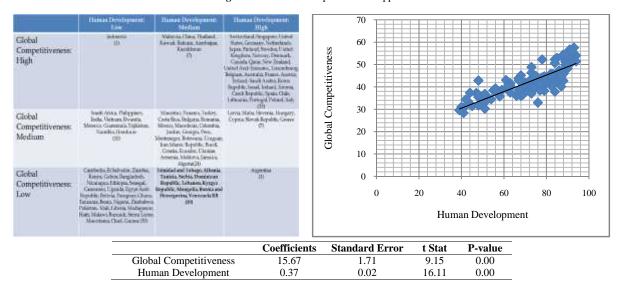


Figure 7: Human Development and Global Competitiveness

This regression coefficient was statistically significant as t-calculated (18.83) was higher than t-table (1.98) n=123, at 95% significant level, and P-value (0.00) was less than 0.05.

Figure 6 (left panel): presents the countries at various levels human development index related to the happiness index. Both were ranked into three levels: low, medium and high. According to the levels of the human development index, 41 countries classified as the low human development index countries, 41 countries classified as the medium human development index countries, and 41 countries classified as the high human development index countries. The same number of countries was also classified as low, medium and high happiness index countries.

From 41 countries with the low human development index, there were 31 countries that also had low happiness index, 9 countries had medium happiness index, and only one country had high happiness index. From 41 countries with the medium human development index, there were 9 countries that had low happiness index, 20 countries had medium happiness index, and another 12 countries had high happiness index. From 41 countries with the high human development index, there was only one country, Greece, which had low happiness index. Meanwhile, there were 12 countries that had medium happiness index, and another 28 countries had high happiness index.

Figure 6 (right panel): presents Scatter Diagram between human development index and happiness index that shows a positive trend. It means that human development had positive correlation on happiness. The countries with low human development index were the countries with low happiness index. The countries with high human development index were the countries with high happiness index. The higher the human development indexes of a country, the higher the index of happiness in that country. Regression coefficient resulted from regression analysis was a positive, 0.62. This regression coefficient was statistically significant as t-calculated (15.58) was higher than t-table (1.98) n=123, at 95% significant level, and P-value (0.00) was less than 0.05.

Figure 7 (left panel): presents the countries at various levels human development index related to the global competitiveness index.

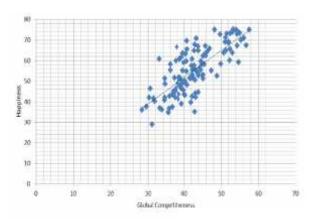
Both were ranked into three levels: low, medium and high. According to the levels of human development index, 41 countries classified as the low human development index countries, 41 countries classified as the medium human development index countries, and 41 countries classified as the high development index countries. The same number of countries was also classified as low, medium and high global competitiveness index countries.

From 41 countries with the low human development index, there were 30 countries that also had low global competitiveness index, 10 countries had medium global competitiveness index, and only one country had high global competitiveness index, namely Indonesia. From 41 countries with the medium human development index, there were 10 countries that had low global competitiveness index, 24 countries had medium global competitiveness index, and another 7 countries had high global competitiveness index. From 41 countries with the high human development index, there was only one country, Argentina, which had low global competitiveness index. Meanwhile, there were 7 countries that had medium global competitiveness index, and another 33 countries had high global competitiveness index.

Figure 7 (right panel): presents Scatter Diagram between human development index and global competitiveness index that shows a positive trend. It means that human development had positive correlation on global competitiveness. The countries with low human development index were the countries with low global competitiveness index. The countries with high human development index were the countries with high global competitiveness index. The higher the human development indexes of a country, the higher the index of global competitiveness in that country. Regression coefficient resulted from regression analysis was a positive, 0.37. This regression coefficient was statistically significant as t-calculated (16.11) was higher than t-table (1.98) n=123, at 95% significant level, and P-value (0.00) was less than 0.05.

Figure 8 (left panel): presents the countries at various levels global competitiveness index related to happiness index. Both were ranked into three levels: low, medium and high.





	Coefficients	Standard Error	t Stat	P-value
Happiness	0.12	4.30	0.03	0.98
Global Competitiveness	1.29	0.10	13.00	0.00

Figure 8: Global Competitiveness and Happiness

According to the levels of global competitiveness index, 41 countries classified as the low global competitiveness index countries, 41 countries classified as the medium global competitiveness index countries, and 41 countries classified as the high global competitiveness index countries. The same number of countries was also classified as low, medium and high happiness index countries.

From 41 countries with the low global competitiveness index, there were 30 countries that also had low happiness index, 11 countries had medium happiness index, and no one country had high happiness index. From 41 countries with the medium global competitiveness index, there were 10 countries that had low happiness index, 22 countries had medium happiness index, and another 9 countries had high happiness index. From 41 countries with the high global competitiveness index, there was only one country, Azerbaijan, which had low happiness index. Meanwhile, there were 8 countries that had medium happiness index, and another 32 countries had high happiness index.

Figure 8 (right panel): presents Scatter Diagram between global competitiveness index and happiness index that shows a positive trend. It means that global competitiveness had positive correlation with happiness. The countries with low global competitiveness index were the countries with low happiness index. The countries with high competitiveness index were the countries with high happiness index. The higher the global competitiveness indexes of a country, the higher the index of happiness in that country. Regression coefficient resulted from regression analysis was a positive, 1.29. This regression coefficient was statistically significant as t-calculated (13.00) was higher than t-table (1.98) n=123, at 95% significant level, and P-value (0.00) was less than 0.05.

Figure 9 presents the results of regression analysis for correlation analysis among variables being studied. The coefficient correlation between Islamicity and the happiness was positive but very strong as r_{14} = 0.81. The coefficient correlation between Islamicity and global competitiveness was also positive, and very strong as r_{13} = 0.88. Again, the coefficient correlation between Islamicity and human development was also positive, and very strong as r_{12} = 0.86. Coefficient correlation between human development and global competitiveness was positive and very strong as r_{23} = 0.83. Meanwhile the coefficient correlation between human development and happiness was also positive and very strong as r_{24} = 0.82. Finally, the coefficient correlation between global competitiveness and happiness was positive and strong as r_{34} = 0.76.

Solving the path equation proposed in Methods of Analysis, path coefficients have been calculated. In Path-1: the direct impact of Islamicity on happiness was positive and significant as P_{41} = 0.36>0.05. It means that an increase in Islamicity index by 1 per cent would decrease the index of happiness by 0.36 per cent. In Path-2: the direct impact of Islamicity on global competitiveness was positive and significant as P_{31} = 0.64 > 0.05. It means that an increase of Islamicity index by 1 per cent would increase the index of global competitiveness by 0.64 per cent. In Path-3: the direct impact of Islamicity on human development was also positive and significant as P_{21} = 0.86> 0.05. It means that an increase of Islamicity index by 1 per cent would increase the index of human development by 0.86 per cent. In Path-4: the direct impact of human development on global competitiveness was positive and significant as P₃₂= 0.28> 0.05. It means that an increase of human development index by 1 per cent would increase the index of global competitiveness by 0.28 per cent.

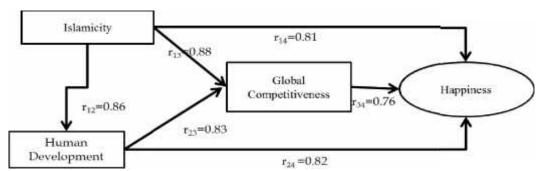


Figure 9: Coefficients of Correlation among Islamicity, Human Development, Global Competitiveness and Happiness

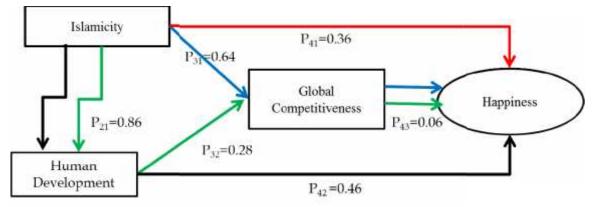


Figure 10:Paths and Path Coefficients

In Path-5: the direct impact of human development on happiness was positive and significant as $P_{42} {=} 0.46 {>}~0.05$. It means that an increase of human development index by 1 per cent would increase the index of happiness by 0.43 per cent. Finally, in Path-6: the direct impact of global competitiveness on happiness was positive and significant as $P_{43} = 0.06 {>}~0.05$. An increase of global competitiveness index by 1 per cent would increase the index of happiness by 0.06 per cent.

In Path-7 (blue-path), indirect impact of Islamicity on happiness, through global competitiveness was positive, but statistically not significant as $P_{43}x$ $P_{31}=0.06$ x 0.64 = 0.03 < 0.05. It means that indirectly through global competitiveness, an increase of 1 per cent of Islamicity would increase the index of happiness by only 0.03 per cent. In Path-8 (green-path), indirect impact of Islamicity on happiness through global competitiveness and human development was positive but statistically not significant as $P_{43}xP_{32}xP_{21}=0.06 \times 0.28 \times 0.86 =$ 0.01 < 0.05. An increase of Islamicity by 1 per cent would, indirectly increase the index of happiness by 0.01 per cent. Finally, in Path-9 (black-path), the indirect impact of Islamicity on happiness through human development was positive and significant as $P_{42}xP_{21} = 0.46 \times 0.86 = 0.39 > 0.05$. Any indirect impact of Islamicity on happiness through global competitiveness would be statistically not significant as the impact of global competitiveness on happiness was very small, $P_{43} = 0.06$.

CONCLUSION

From the results and discussion above, three conclusions could be drawn.First, correlation among Islamicity, human development, global competitiveness with happiness was positive and very strong. It means that countries with high index of happiness were also the countries with high index of global competitiveness, high index of human development and high index of Islamicity. The opposite applies that countries with low index of happiness were also the countries with low index of global competitiveness, low index of human development and low index of happiness. Second, the direct impact of Islamicity on happiness was positive and significant; the direct impact of Islamicity on global competitiveness was also positive and significant, as well as the direct impact of Islamicity on human development was also positive and significant. Third, all indirect impacts of Islamicity on happiness were positive, but the statistical significance would depend on the path. All paths where indirect impacts of Islamicity on happiness go through global competitiveness were statistically not significant. Meanwhile, the indirect impact of Islamicity on happiness through human development was statistically significant. Implication of this finding is that to reach and maintain happiness as well as to compete globally, it is necessary to practice Islamic teaching and consistently implement the program of human development.

References

Algoe, S. B. and Haidt, J., (2009), "Witnessing excellence in action: the 'other-praising' emotions of elevation, gratitude, and admiration", *The Journal of Positive Psychology*, Vol 4 (2), pp: 105–127. Doi: 10.1080/17439760802650519.

- Al Qarni, Aaidh Ibn Abdullah, (2003). *Don't be Sad.* Saudi Arabia: *International Islamic Publishing House*.
- Alkire, S, (1998), Operationalizing Amartya Sen's Capability Approach to Human Development: A Framework for Identifying Valuable Capabilities. Oxford: University of Oxford, OCLC 43087376.
- Alwin, D. F., and Hauser, R. M, (1975), "The Decomposition of Effects in Path Analysis", *American Sociological Review*, 40(1), 37-47.
- Anand, P (2016), *Happiness Explained*. Oxford: Oxford University Press.
- Askari, H., Mohammadkhan, H., and Mydin, L (2016), Islamicity Indices 2015, available on line at http://islamicity-index.org/wp/islamicity-indices/
- Baetz, M, and Toews, J, (2009), "Clinical implications of research on religion, spirituality, and mental health", *Canadian Journal of Psychiatry*, 54 (5): 292–301.
- Buckley, P.J, Le Pass, C and Prescott, K. (1988), "Measures of International Competitiveness: A Critical Survey, *Journal of Marketing Management*", Vol. 4, No. 2 pp: 175-200.
- Burris, C.T, (1999), "Religious Orientation Scale", In Hill, P.C. and Hood, R.W, *Measures of Religiosity*, Birmingham: Religious Education Press, pp. 144–53, ISBN 978-0-891351061.
- Deci, E. L, and Ryan, R. M. (2006), "Hedonia, Eudaimonia, and Well-being: An introduction", *Journal of Happiness Studies*. Vol 9 (1), pp.: 1–11. Doi: 10.1007/s10902-006-9018-1.
- Diener, E., Emmons, R. A., Larsen, R. J. and Griffin, S (1985), "The Satisfaction with Life Scale", *Journal of Personality Assessment*, Vol 49 (1), pp: 71–5. Doi: 10.1207/s15327752jpa4901_13.
- Dodge, Y, (2003), The Oxford Dictionary of Statistical Terms, OUP, ISBN: 0-19-920613-9.
- Ellison, C. G, and George, L. K, 1994. "Religious Involvement, Social Ties, and Social Support in a Southeastern Community", *Journal for the Scientific Study of Religion*, 33 (1): 46–61, Doi: 10.2307/1386636, JSTOR 1386636.
- Feurer, R., and Chaharbaghi, K., (1995), "Strategy development: past, present and future", *Management Decision*, Vol. 33 Issue: 6, pp.11 21.
- Graham, M. C., (2014). Facts of Life: Ten Issues of Contentment. Outskirts Press. pp: 6–10. ISBN: 978-14787-2259-5.
- Helliwell, J, Layard, R. and Sachs, J, (2016), World Happiness Report, United Nations Development Programme.
- Hornby, A.S., (1985), Oxford Advanced Learner's Dictionary of Current English, Twenty Second Impression, Oxford: Oxford University Press.
- Institute for Management Development (2003), World Competitiveness Yearbook 2003 available at www.imd.org/wcc, http://www.imd.org/wcc/news-wcy-ranking/ and https://worldcompetitiveness.imd.org/
- Koenig H. G., Larson, D. B., and Mcculloug, M. E, (2001), *Handbook of Religion and Health*, p.122, Oxford: Oxford University Press, ISBN 0-8133-6719-0.
- Lyubomirsky, S, and Lepper, H. S, (1999), "A Measure of Subjective Happiness: Preliminary Reliability and

- Construct Validation", *Social Indicators Research*. Vol. 46 (2), pp. 137–55. Doi: 10.1023/A: 1006824100041.
- Muchdie (2016a), "Islamicity and Global Competitiveness: A Cross-Nations Path Analysis", *Intl. J of Adv. Res*, Vol 4 Issue 11, pp: 818-828, ISSN: 2320-5407, DOI: 10.21474/IJAR01/2152.
- Muchdie (2016b), "Economic Growth, Human Development and Global Competitiveness", *Intl. J. of Soc. Sci & Econ*, Res, Vol 01, Issue 11, pp: 1718-1735, ISSN: 2455-8834.
- Muldur, U, Corvers, F, Delanghe, H, Dratwa, J, Heimberger, D, Sloan, B, Vanslembrouck, S, (2006), A New Deal for Effective European Research Policy, Springer, ISBN 978-1-40205550-8.
- Nussbaum, M, (2011), Creating Capabilities: The Human Development Approach. Cambridge, MA: Harvard University Press, pp: 33–34, ISBN 0674072359.
- Nussbaum, M, (2000), Women and Human Development: the Capabilities Approach. Cambridge, New York: Cambridge University Press, ISBN 9780521003858.
- O'Brien, B, (2016), *The Seven Factors of Enlightenment, About Religion*, on line at http://buddhism.about.com/od/enlightenmentandnirvana/tp/The-Seven-Factors-Of-Enlightenment.htm.
- Porter, M. (2009), Clusters and Economic Policy. ISC White Paper available at http://www.hbs.edu/faculty/ Publication%20Files/Clusters_and_Economic_Policy_ White_Paper_8e844243-aa23-449d-a7c1-5ef76c74236f.pdf
- Rehman, S. S, and Askari, H, (2010a), "How Islamic are Islamic Countries?" *Global Economy Journal*, Volume 10, Issue 2, pp: 1-37, http://www.bepress.com/gej/vol10/iss2/2 DOI: 10.2202/1524-5861.1614.
- Rehman, S. S. and Askari, H, (2010b), "An Economic Islamicity Index (EI2)", *Global Economy Journal*, Volume10, Issue 3, pp: 1-37, http://www.bepress.com/gej/vol10/iss3/1 DOI: 10.2202/1524-5861.1680
- Scott, B. R. and Lodge, G. C., (1985), *US Competitiveness in the World Economy*, Harvard Business School Press, Boston, Mass, USA.
- Smith, T. B., McCullough, M. E. and Poll, J, (2003), "Religiousness and Depression: Evidence for a Main Effect and the Moderating Influence of Stressful Life Events", *Psychological Bulletin*, Vol 129 (4): 614–36, Doi:10.1037/0033-2909.129.4.614
- Stacey, A (2011), *Happiness in Islam: Happiness is found in Sincere Worship*, http://www.islamreligion.com/articles/435/viewall/happiness-in-islam.
- Stajano, A., (2010), Research, Quality, Competitiveness, EU Technology Policy for the Knowledge-based Society, Springer ISBN 978-0-387-79264-4

- Strawbridge, W. J, Shema, S. J, Cohen, R. D, and Kaplan, G. A, (2001), "Religious Attendance Increases Survival by Improving and Maintaining Good Behaviors, Mental Health, and Social Relationships", *Annals of Behavioral Medicine*, Vol 23 (1): 68–74. DOI: 10.1207/S15324796ABM2301_10. PMID 11302358.
- Streeten, P, (1994), "Human Development: Means and Ends", *Human Development*. Vol. 84, No.2, pp. 232–237.
- Thomas, A, (2016), *Question 3: What is happiness? Summa Theologiae*, Archived from the original on October 11, 2016.
- Ul-Haq, M, (2003), "The Human Development Paradigm", In Fukuda-Parr and A. K. Shiva Kuma, A.K.S. Eds. *Readings in Human Development: Concept, Measures and Policies for Development Paradigm*, New Delhi: Oxford University Press, pp.17-34.
- United Nations Development Programme, (1997), Human Development Report, Oxford: Oxford University Press, pp.15, ISBN 978-0-19-511996-1.
- United Nations Development Programme, (2015), Human Development Reports at http://hdr.undp.org/en/2015-report.
- United Nations Development Programme, (2016a), World Happiness Report on Chapter 2: The Distribution of World Happiness Available at http://worldhappiness.report/wp-content/uploads/sites/2/2016/03/HR-1Ch2_web.pdf.
- United Nations Development Programme, (2016b), Human Development Report 2015: Work for Human Development Web Version available at http://hdr.undp.org/en/data.
- Weiner, E. J, (2007), "Four months of boom, bust, and fleeing foreign credit", Los Angeles Times, Archived from the original on December 22, 2007.
- World Economic Forum, (1996), *Global Competitiveness Report 1996*, Geneva: World Economic Forum, pp.: 19.
- World Economic Forum, (2015), Global Competitiveness Report 2014-2015, Available at https://www.weforum.org/reports/global-competitiveness-report-2014-2015
- World Health Organization, (2016), "Preventing disease through healthy environments: a global assessment of the burden of disease from environmental risks", Retrieved 4 August 2016.
- Wright, S, (1921), "Correlation and Causation", *Journal Agricultural Research*, Volume 20, pp: 557-585.
- Wright, S, (1934), "The Method of Path Coefficients", *Annals of Mathematical Statistics*, 5(3): 161-215. DOI:10.1214/aoms/1177732676.
- Martin, S. X and Artadi, E.A, (2004), the Global Competitiveness Index. *Global Competitiveness Report*, Global Economic Forum.
- Yanklowitz, S, (2012), "Judaism's value of happiness living with gratitude and idealism", Bloggish, *the Jewish Journal*.

How to cite this article:

Muchdie.2017, Happinessand Islamicity. Int J Recent Sci Res. 8(2), pp. 15465-15474.