

Available Online at http://www.recentscientific.com

International Journal of Recent Scientific Research Vol. 6, Issue, 4, pp.3342-3344, April, 2015 International Journal of Recent Scientific Research

RESEARCH ARTICLE

EXPERIMENTAL INVESTIGATION ON NOISE POLLUTION CAUSED BY AGRICULTURAL TRACTORS

Ramaniraj. A, Shivalingappa. D, Halesh koti and Channankaiah

Department of Mechanical Engineering, Adhiyamaan College of Engineering, Hosur, India

ARTICLE INFO

ABSTRACT

Article History:

Received 14th, March, 2015 Received in revised form 23th, March, 2015 Accepted 13th, April, 2015 Published online 28th, April, 2015

Key words:

Noise pollution, Tractors, Noise test, Noise level

Noise level in tractors is usually higher than the other commercial vehicles due to its heavy work as well as unbalanced engine. This paper aims to investigate the noise levels of two different tractors namely Mahindra 575 DI and Massey Ferguson 1035 DI experimentally and give suggestions to overcome the noise pollution caused by the agricultural tractors. Sound level meter (Type 2250 hand-held analyser) is used to measure and record the noise levels. Maximum noise level observed in the study is 95.7 dB in Massey Ferguson 1035 DI tractor at the engine speed of 2000 rpm while the minimum noise level observed is 78 dB in Mahindra 575 DI tractor at the engine speed of 500 rpm when the tractors are operating in stationary condition. In moving condition, the maximum noise observed is 88 dB in the 1st gear position of Massey 1035 DI tractor moving at a radius of 5 m from the origin where sound level meter is placed. The minimum noise level recorded in moving condition of tractors is 69 dB in the 4th gear position of Mahindra 575 DI tractor moving at a radius of 15 m from the origin.

Copyright © Ramaniraj. A *et al.*, This is an open-access article distributed under the terms of the Creative Commons Attribution License, which permits unrestricted use, distribution and reproduction in any medium, provided the original work is properly cited.

INTRODUCTION

Agriculture is an important sector in our country. Due to the vast agricultural land and development in the field of engineering and technology there are many machineries have been introduced nowadays to perform several agricultural tasks. But the most important and unavoidable machinery is a Tractor which is also called as Farm vehicle. By using tractor, tasks like ploughing, tilling and planting etc. have been carried out every day. In tractors, due to its high tractive force and imbalanced engine, noise level is usually higher than other commercial vehicles which directly affect the driver and the farmers near to the tractor.

MATERIALS AND METHODS

Instrument Details

Name: Sound level meter/ Sound level analyzer Make: Bruel&kjaer Type: Type 2250 hand-held analyzer

Temperature

IEC 60068-2-1 & IEC 60068-2-2: Environmental testing, cold and Dry Heat Operating Temperature: -10 to +50 °C (14 to 122 °F) < 0.1dB Storage Temperature: -25 to +70 °C (-13 to 158 °F) Weight and Dimensions: 650 g (23 oz) including rechargeable battery $300 \times 93 \times 50$ mm (11.8×3.7×1.9) including preamplifier and microphone.

The image of the Sound level meter is shown in the Figure 1.



Figure 1 Sound level meter

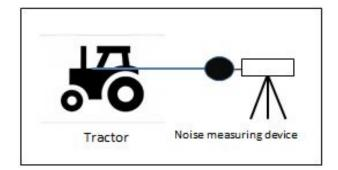


Figure 2Experimental setup for noise test when tractor is in stationary condition

^{*}Corresponding author: Ramaniraj. A

Department of Mechanical Engineering, Adhiyamaan College of Engineering, Hosur, India

Experimental method

Two tractors namely Mahindra 575 DI and Massey Ferguson 1035 DI tractors are subjected to noise test separately with a sound level meter. Noise from the tractors is measured by placing sound level meter at a distance of 2 m according to the standards. The testing setup is represented in the Figure 2. The engine rpm is varied to determine the different noise levels for different engine speeds.

In order to determine the noise level experienced by humans in various distances, the tractor is allowed to move in circular paths of radii 5 m, 10 m and 15 m with the Sound level meter at the origin as shown in Figure 3. In each path the noise level is measured for all gear positions. The images of experimental noise test are shown in Figure 4.

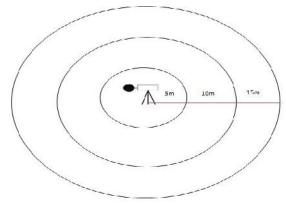


Figure 3Experimental setup for noise tests at different radii



Figure 4 Images of experimental noise test

RESULTS AND DISCUSSION

The noise levels of both tractors are in the range of 80 to 100 dB as shown in Table 1. Maximum noise observed in the study is 95.7 dB in Massey Ferguson 1035 DI tractor at the engine speed of 2000 rpm while the minimum noise observed is 78 dB in Mahindra 575 DI tractor at the engine speed of 500 rpm when the tractors are operating in stationary condition. Further, Noise levels observed in moving condition of two tractors shown in Tables 2 and 3 indicates that the noise level gets increased with decrease in gear position and distance. Figures Figures 5, 6 and 7 give better understanding of variations in noise level corresponding to engine rpm, gear position and path radii from the origin for two tractors respectively.

 Table 1 Noise levels of different tractors in stationary condition

Noise levels of different tractors in stationary condition						
S.no	rpm	Noise (dB)				
		For Mahindra 575 DI	For Massey Ferguson 1035 DI			
1	500	78	82.4			
2	750	80	84.2			
3	1000	80.7	87.4			
4	1250	83.1	88.8			
5	1500	86.1	91.7			
6	1750	88.4	93.8			
7	2000	89.9	95.7			

 Table 2 Noise levels of Mahindra 575 DI tractor in moving condition

Noise levels of Mahind	ra 575 DI tractor in	moving condition
S.no	Gear position	Noise (dB)
Radius of	5 m path from the or	igin
1	1	82.4
2	2	81.1
3	3	75.7
4	4	75
Radius of	10 m path from the o	rigin
1	1	75
2	2	77
3	3	73
4	4	73.2
Radius of	15 m path from the o	rigin
1	. 1	71
2	2	72
3	3	73.2
4	4	69

 Table 3 Noise levels of Massey Ferguson 1035 DI tractor in moving condition

	cone	lition	
S.no	Gear position	Noise (dB)	
	Radius of 5 m pa	th from the origin	
1	1	88	
2	2	86	
3	3	81.2	
	-	ath from the origin	
1	1	81.8	
2	2	80.7	
3	3 D 1 515	76.9	
1		ath from the origin	
1 2	$\frac{1}{2}$	77.7 76.5	
3	3	76	
100 - 80 (gp) 60 - 40 - 20 -		Mahindra 5 DI Massey Ferguson 1 DI	
0 L 500	750 1000 1250 Engine r	1500 1750 2000 pm	

Figure 5 Noise levels of different tractors in stationary condition

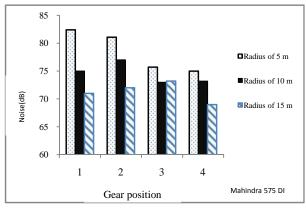


Figure 6 Noise levels of Mahindra 575 DI tractor in moving condition

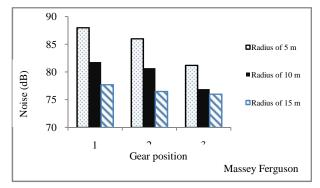


Figure 7 Noise levels of Massey 1035 DI tractor in moving condition

CONCLUSION

The experimental noise test results ensure that the driver and the farmers working near the tractor around 15m of radius are at a risk of temporary or permanent hearing loss due to the continuous hearing of 80 to 100 dB noise levels. To overcome this problem hearing protection is necessary for the driver as well as the farmers working near the tractors. Further, the noise exposure from the engine area can be reduced by using sound absorbing materials in some parts surrounding the engine area.

How to cite this article:

Engine hood is one of those parts through which the noise exposure from the engine surroundings can be reduced by changing its material from low carbon steel to any other suitable sound absorbing materials.

References

- 1. Celen I. H. and Arin S. (2003) 'Noise Levels of Agricultural Tractors' *Pakistan Journal of Biological Sciences*, Vol. 19, pp. 1706-1711.
- Deulgaonkar V.R, Kallurkar S.P, and Mattani A. G. (2012) 'Review and Diagnostics of noise and vibrations in automobiles' *International Journal of Modern Engineering Research*, Vol. 1 (2), pp. 242-246.
- 3. Ford Customer Service Division (2004) 'NVH principles and diagnosis'. Student Reference Book (Course Code 30S03T0), pp. 73-79.
- Ioannis Gravalos, Spyros Loutridis, The odoros Gialamas, Augoustinos Augousti, Dimitrios Kateris, PanagiotisXyradakis, and Zisis Tsiropoulos (2014) 'Vibrational behaviour of tractor engine hood' Fine Mechanics and Optics, Vol. 59, pp. 39-45.
- 5. Sujatha C. (1989) 'Vibration and Acoustics-measurement and signal analysis' Tata McGraw hill publication, First edition.
- 6. Takashi Miyakita, Atsushi Ueda, Makoto Futatsuka, Tsukasa Inaoka, Megumi Nagano, and Wasaku Koyama (2004) 'Noise exposure and hearing conservation for farmers of rural Japanese communities' *Journal of Sound and Vibration*, Vol. 277, pp. 633-641.
- Vinay V Nesaragi, Maruthi B.H, Chandru B T, and Dileep Kumar (2014) 'Design and noise, vibration, harshness analysis of engine bonnet of the car' *Int. Journal of Engineering Research and Applications*, Vol. 4 (7), pp. 05-11.
- 8. Volkswagen of America, Inc. (2005) 'Noise, Vibration, and Harshness'. Self-Study Program (Course Number 861503), pp. 3-5.

Ramaniraj. A et al., Experimental Investigation on noise Pollution caused By Agricultural Tractors. International Journal of Recent Scientific Research Vol. 6, Issue, 4, pp.3342-3344, April, 2015
