

Available Online at http://www.recentscientific.com

CODEN: IJRSFP (USA)

International Journal of Recent Scientific Research Vol. 9, Issue, 4(G), pp. 26026-26030, April, 2018 International Journal of Recent Scientific Re*r*earch

DOI: 10.24327/IJRSR

Research Article

SYNTHESIS AND CHARACTERIZATION OF SCHIFF BASE ANILINE WITH 5-BROMO -2-HYDROXYL BENZALDEHYDE AND THEIR METAL COMPLEXES

Mohammad Muzammil Y. Kuddushi., Mohammed Abrar H. Malek., Vinod L. Patidar Mihir S. Patel., Roma K. Patel and Rohit H. Dave*

Institute of Science & Technology for Advanced Studies & Research (ISTAR), Mota Bazar, Vallabh Vidyanagar, Anand, Gujarat, India

DOI: http://dx.doi.org/10.24327/ijrsr.2018.0904.1977

ARTICLE INFO

ABSTRACT

Article History: Received 5th January, 2018 Received in revised form 20th February, 2018 Accepted 8th March, 2018 Published online 28th April, 2018

Key Words:

Complexes, Schiff base, Metal Salt, Antimicrobial activities, Ligand A series of transition metal complexes of Cu (II), Co (II), Mn (II), Fe (II), Ni (II) and V (II) were prepared from bidentate schiff base. The Schiff base ligand synthesized from the condensation of 5-Bromo 2-Hydroxy Benzaldehyde (NEELIMA, D, KULKARNI; P, K, BHATTACHARYA. Can. J. Chem. 1987, 65, 348) and Aniline in an alcohol medium. These metal complexes were characterized on the basis of their analytical data like IR, NMR. The ligand and their metal complexes were screened antibacterial activity against various bacteria like Escherichia coli, B. subtilis. The result indicated that the complexes exhibited good antibacterial activities.

Copyright © **Mohammad Muzammil Y. Kuddushi** *et al*, **2018**, this is an open-access article distributed under the terms of the Creative Commons Attribution License, which permits unrestricted use, distribution and reproduction in any medium, provided the original work is properly cited.

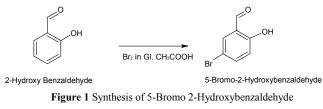
INTRODUCTION

Schiff bases derived from an amino compound and carbonyl compound that coordinate to metal ions via azomethine nitrogen atom (1). Azomethine (C=N) has been reported to possess remarkable antibacterial, biological activities (2-3) but copper complex with ligand have wide applications in food industry, dye industry, analytical chemistry, catalysis, fungicidal, agrochemical, anti-inflammable activity, antiradical activities and biological activities (4). The complexes of Schiff bases with metal ions are very important in the development of coordination chemistry field. These complexes are also known to have anticorrosion properties and biological activities such as antimicrobial (5-21). Importance of Schiff bases and their metal complexes are important as biochemical (22), electrochemical (23), biological antibacterial activities (24-28), redox catalysts (29, 30). The role of chlorophyll, hemoglobin, carbonic anhydrase, vitamin B_{12} , xanthine oxides and haemocyanin, illustrates the intimate linkage between inorganic chemistry and biology (31-37). The coordinate chemistry field, a lot of Schiff bases operates as ligands (38-40). Some of the Schiff bases complexes combinations with a metal ion are used as insecticides, fungicides, herbicides (41).

MATERIALS AND METHODS

Synthesis of Bromo 2-Hydroxy Benz Aldehyde

A solution of bromine 0.02 moles in glacial acetic acid is added slowly to a stirred solution of 0.02 mole Salicylaldehyde in glacial acetic acid. During the addition, the reaction mixture is kept in a cold-water bath. After the addition is over the reaction mixture will be yellow colored due to excess of bromine. (42) The reaction mixture is allowed to stand for 15-20 minutes at room temperature and poured into crushed ice. Water is added to remove colour. Separated product is filtered, washed with cold water and crystallized from diluted alcohol. yield is approximately 25 gm. and M.P. 106-107⁰C. (Figure 1)



Synthesis of ligand

The ligand was prepared by a modification of the reported methods. The Schiff base ligand has been synthesized by

refluxing a mixture of 0.01 mole of 5-Bromo 2-Hydroxy Benzaldehyde and 0.01 mole of Aniline in 50 ml super dry ethanol refluxed for about 3hr. Schiff base thus formed was cooled to room temperature and collected by filtration, followed by recrystallization in ethanol and dried.(Figure 2)

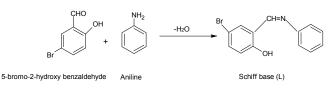
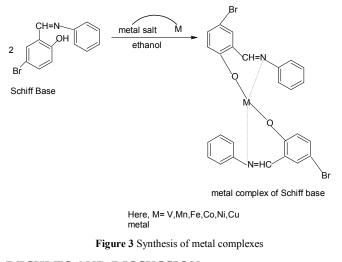


Figure 2 Synthesis of ligand

Synthesis of metal complexes

Cu, Ni, Mn, V, Fe, & Co was used as metals for the derivation of metal complexes. In the process, 0.02 mole Schiff base was dissolved in 25 ml ethanol. To this solution, 0.01 mole of the metal salt solution was added. This mixture was allowed to stir and refluxed for 3 hours. The product was cooled and washed with cool water. Obtained precipitates were then dried for further application. (Figure 3)



RESULTS AND DISCUSSION

Schiff bases of 5-Bromo 2-Hydroxy Benzaldehyde and Aniline and its complexes have a variety of applications including biological, clinical and analytical. The coordinating possibility of 5-Bromo 2-Hydroxy Benzaldehyde has been improved by condensing with a variety of carbonyl compounds. An attempt has been made to synthesize Schiff bases from 5-Bromo- 2-Hydroxy Benzaldehyde with Aniline. Physical characteristics, TLC data, IR data, and NMR data, of metal complexes are given in (Table 1 and 2).

 Table 1 Physical data of Schiff base and their metal complexes

		1			
Compound	Molecular weight (g)	M.P.(°C)	Color	Yield % (w/w)	RF Value
Schiff base(L)	275.9 gm.	163	Yellow	98.08	0.57
L-Cu metal	612.52 gm.	253	Blue	81.02	0.65
L-Co metal	576.99 gm.	179	light green	78.33	0.73
L-Fe metal	604.82 gm.	201	Brown	92.56	0.54
L-V metal	599.92 gm.	186	pale yellow	30.54	0.69
L-Ni metal	607.67 gm.	212	Yellow	62.12	0.71
L-Mn metal	603.91 gm.	191	pale yellow	71.00	0.78

Table 2 FTIR Spectral Data

	IR FUNCTIONAL GROUP DATA					
Compound	v (C=N)	v (N-H)	v (M-O)	v (M-N)	v(C-Br)	
Schiff base(L)	1614	3438	-	-	1122	
L-Cu metal	1610	3448	526	456	1168	
L-Co metal	1616	3249	558	452	1116	
L-Fe metal	1616	3437	543	459	1179	
L-V metal	1614	3438	527	439	1170	
L-Ni metal	1600	3439	557	457	1167	
L-Mn metal	1616	3427	526	438	1169	

The analytical data of complexes revel 2:1 molar ratio (ligand: metal) and corresponds well with the general formula ML2 (where M=Cu(II),Ni(II),Co(II),Mn(II), V(II) and Fe(II).(Table 1)

FTIR spectrum analysis

The IR spectra of the complexes are compared with that of the ligand to determine the changes that might have taken place during the complexation. The bands at 3438, 1587, 1614, 1181, and 1275 cm-1 assignable to v OH (intermolecular hydrogen bonded), C=C(aromatic), v C=N (azomethine), v AR-Br and v C-O (phenolic) stretching modes respectively(43-45). The absence of a weak broadband in the 3200-3400 cm-1 region, in the spectra of the metal complexes, suggests DE protonation of hydrogen bonded OH the intermolecular group on complexation and subsequent coordination of phenolic oxygen to the metal ion. This is further supported by a downward shift in v C-O (phenolic) with respect to free ligand [46]. On complexion, the v (C=N) (47) band is shifted to lower wave number with respect to free ligand, denoting that the nitrogen of azomethine group is coordinated to the metal ion. The v C-N band is shifted to lower wave number with respect to free ligand. The IR spectra of metal chelates showed new bands in between the 500-800 and 400-500 cm-1 regions which can be assigned to v M-O and M-N vibrations (48) respectively The IR spectra of Cu (II), Co (II) Mn (II) Fe (II) Ni (II) and V (II) show a strong band in the 3050-3600 cm-1 region, suggesting the presence of coordinated water in these metal complexes. (Table 2)

NMR spectrum analysis

¹H NMR spectrum

The ¹H NMR spectrum of the Schiff base ligand was recorded in Acetone-d6. In the ¹H NMR spectra of Schiff base ligand, a peak appeared at 5.35 ppm was assigned to the proton of the phenolic group and a singlet peak appeared at 8.87 ppm was assigned to protons of azomethine group. (Figure 4)

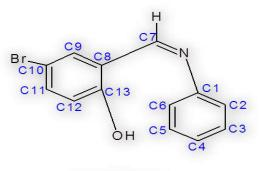


Schiff Base

Figure 4. ¹H NMR spectrum

¹³CNMR spectra

The ¹³C NMR spectrum of the Schiff base ligand was recorded in Acetone-d6. In the ¹³C-NMR spectra of the metal complexes, the signal appeared at 159.32 ppm (C7) was assigned to azomethine carbon atoms (C=N). A signal at 161.87 (C13) was assigned to phenolic carbon. Phenyl rings of ligand showed following signals 147.84(C1); 121.38(C2-C6), 119.01(C4), 129.45(C3-C5), 121.16(C8), 133.95(C9), 109.87(C10), 135.04(C11), 121.16(C12) ppm.. (Figure 5)



Schiff Base

Figure 5¹³CNMR spectra

Biological Applications

Antimicrobial Activity

The procedure used for screening is as reported. (49-51). The synthesized compounds dissolved in DMSO were examined using Well Diffusion method. In this method, all glass wares used were sterilized in a hot air oven. The gram-positive bacteria-B. megaterium and gram-negative-Escherichia coli were used. The viable bacterial cells were evenly swabbed onto the Nutrient agar plates, were soaked in the different test samples (concentrations 4, 15 & 30 mg/ml), drained and using sterilized forceps placed in the agar plates. The plates were then incubated for 48 hours at 37^{0} C. After the incubation period, the zones of inhibition were measured in mm. The ligands and the metal complexes show very good antimicrobial properties against Escherichia coli and B. megatherium. (Figure 6), (Table 3)



Figure 6 It was concluded on examination of zone that metal complexes of Schiff bases are more efficient antimicrobial agent than its native form. However, the antimicrobial potentialities of metal complex are highly dependent in the metal ion used for formation of group coordinated and metal complex

Compound	Concentration	E. Coli	B. megaterim	
Compound	(mg/ml)	(mm)	(mm)	
Schiff base(L)	Low: 4	5.0	-	
	Medium: 15	5.5	-	
	High: 30	7.0	8.0	
	Low: 4	7.2	9.0	
L-Cu metal	Medium: 15	11.7	12	
	High: 30	11.7	13.5	
	Low: 4	11.8	9.5	
L-Co metal	Medium: 15	12.4	12.0	
	High: 30	14.3	14	
	Low: 4	12.5	11.0	
L-Fe metal	Medium: 15	13.5	12.5	
	High: 30	16.0	15.0	
	Low: 4	12.0	9.5	
L-V metal	Medium: 15	14.0	11.0	
	High: 30	18.0	14.0	
	Low: 4	5.0	8.0	
L-Ni metal	Medium: 15	8.88	9.5	
	High: 30	11.0	12.0	
	Low: 4	10.0	-	
	Medium: 15	12.0	8.0	
L- Mn metal	High: 30	16.0	12.0	
Ampicillin	High: -	18	15	

Table 3 Zone of inhibition

Acknowledgment

The authors are grateful to Dr. Akshaya Gupte and Mr. Darshan Rudaliya, N.V.P.A.S College, Anand for antimicrobial activities study and SICART, Anand for FTIR and NMR studies.

Reference

- 1. P, A. Vigato.; S, Tamburini. The challenge of cyclic and acyclic Schiff bases and related derivatives. Coordination Chemistry. 2004, 248, 1717-2128.
- 2. B, S. Bahl.; A, Bahl. Elem. Org. Chem. S. Chand and Company Ltd. New Delhi. 1993, 60.
- 3. C, T. Supuran.; M, Barboiu.; C, Luca.; E, Pop.; M,E. Brewster.; A, Dinculescu. Carbonic anhydrase activators. Part 14. Synthesis of mono and bis pyridinium derivatives of salt 2-amino-5-(2aminoethvl)and 2-amino-5-(3-aminopropyl)-1,3,4thiadiazole and their interaction with isozyme II. Eur. J. Med. Chem. 1996, 31, 597-606.
- Michael, J. Genin.; Carolyn, Biles.; Barb, J. Keiser.; Susan, M. Poppe.; Steven, M. Swaney.; W, Gary Tarpley.; Yoshihiko, Yagi. and Donna, L. Romero. Novel 1,5-Diphenylpyrazole Nonnucleoside HIV-1 Reverse Transcriptase Inhibitors with Enhanced Activity versus the Delavirdine-Resistant P236L Mutant: Lead Identification and SAR of 3- and 4-Substituted Derivatives. J. Med. Chem. 2000, 43(5), 1034-1040.
- 5. P, K. Panchal.; P, B. Pansuriya.; M,N. Patel. Study on increase in toxicity of Schiff bases on microorganism on chelation with metal. *Toxicological and Environmental Chemistry.* 2006, 88(1), 57-64.
- K,S. Shaju.; K,J.Thomas.; V,P. Raphael.; A, Paul. Synergistic effect of KI on corrosion inhibition of mild steel by polynuclear Schiff base in sulphuric acid. International Scholarly Research Notices Corrosion. 2012, 5402.
- 7. M,Tümer.; E, Akgün.; S,Toroglu.; A, Kayraldız.; L, Dönbak. Synthesis and characterization of Schiff base metal complexes: their antimicrobial, genotoxicity and

electrochemical properties. *Journal of Coordination Chemistry*. 2008, 61(18), 2935-2949.

- A, Gölcü.; M, Tümer.; H, Demirelli.; R, A. Wheatley. Cd (II) and Cu (II) complexes of polydentate Schiff base ligands: synthesis, characterization, properties and biological activity. *Inorganica Chimica Acta*. 2005, 358(6), 1785-1797.
- 9. M, Tümer.; N, Deligonul.; A, Gölcü. Mixed-ligand copper (II) complexes: investigation of their spectroscopic, catalysis, antimicrobial and potentiometric properties. *Transition Metal Chemistry*. 2006, 31(1), 1-12.
- 10. M, Arif.; M, M. R. Qurashi.; M, A. Shad. Metal-based antibacterial agents: synthesis, characterization, and in vitro biological evaluation of cefixime-derived Schiff bases and their complexes with Zn(II), Cu(II), Ni(II), and Co(II). *Journal of Coordination Chemistry*. 2001, 64(11), 1914-1930.
- K, S. Shaju.; K. J. Thomas.; V, Raphael. Effect of iodide on the corrosion inhibitive behavior on carbon steel by an azomethine compound derived from anthracene-9(10 H)-one. *Oriental Journal of Chemistry*. 2014, 30(2), 807-813.
- 12. M, M. Aboal.; M, M, H. Khalil. Synthesis and spectroscopic study of Cu (II), Ni (II), and Co (II) complexes of the ligand salicylidene-2-amino thiophenol. *Spectroscopy Letters*. 2001, 34,498-504.
- Y, T. Li; C, W. Yan; and X, C. Zeng. Heterobinuclear copper(II)-lanthanide(III) complexes bridged by N,N'oxamidobis(benzoate)cuprite(II), Transition Metal Chemistry. 2001, 26(1-2), 110-115.
- K, A. R. Salib.; A, A. Saleh.; S, Abu El-Wafa.; H, F. O. El-Shafiy. Preparation and characterization of novel asymmetrical Schiff-base ligands derived from 2methyl-7-formyl-8-hydroxyquinoline and their metal complexes. *Journal of Coordination Chemistry*. 2003, 56(4).
- 15. H, Chakra borty.; N, Paul.; M, L. Rahman. Catalytic activities of Schiff bases aqua complex of Cu (II) in the hydrolysis of amino acid esters. *Transition Metal Chemistry.* 1994, 19, 524-526.
- K, S. Shaju.; K, J. Thomas.; V, P. Raphael.; A, Paul. Electrochemical and surface morphological studies of carbon steel corrosion by a novel polynuclear Schiff base in HCl Solution. ISRN Electro. *Chem.* 2013, 1155.
- 17. Bharamagouclar, T.D.; Pujar, M. A.; Alagawadi, A, R. Biological activity of Schiff base and their metal complexes. *Current Sci.*, 1987, 56, 889-890.
- B,Kołodziej.; E, Grech.; W, Schilf.; B, Kamieński.; A, Pazio.; K, Woźniak. The NMR and X-ray study of Larginine derived Schiff bases and its cadmium complexes. *Journal of Molecular Structure*. 2014, 1063(24), 145-152.
- 19. Z, H. Chohan.; C, T. Supuran. Structure and biological properties of first row d-transition metal complexes with N-substituted sulfonamides. *Journal of Enzyme Inhibition and Medicinal Chemistry*. 2008, 23(2), 240.
- 20. M, Arif.; M, M. R. Qurashi.; M, A. Shad. Metal-based antibacterial agents: synthesis, characterization, and in vitro biological evaluation of cefixime-derived Schiff bases and their complexes with Zn(II), Cu(II), Ni(II),

and Co(II). Journal of Coordination Chemistry. 2001, 64(11), 1914-1930.

- 21. J. Thomas.; G, Parameswaran. Anti-tumour and thermogravimetric studies of transition metal complexes of the Schiff base, anthracene-9-carboxaldehyde thiosemicarbazone. *Asian Journal of Chemistry*. 2002, 14(3-4), 1370-1382.
- 22. E, A. Elzahany.; K, H. Hegab.; S, K. H. Khalil.; K, N. S. Youssef. Synthesis, Characterization and Biological Activity of Some Transition Metal Complexes with Schiff Bases Derived from 2-Formylindole, Salicylaldehyde, and N-amino Rhodanine. Australian *Journal of Basic and Applied Science*. 2008, 2(2), 210.
- M. A. Neelakantan.; M, Esakkiammal.; S, S. Mariappan.; J, Dharma raja and T, Jeyakumar. Synthesis, Characterization and Biocidal Activities of Some Schiff Base Metal Complexes. *Indian Journal of Pharmaceutical Science*. 2010, 72, 216.
- 24. N, Raman.; C, Thangaraja.Synthesis and Structural Characterization of a Fully Conjugated Macrocyclic Tetraaza(14)-Membered Schiff base and its Bivalent Metal Complexes. *Transition Metal Chemistry*. 2005, 30, 317.
- 25. Mishra, P.; Rajak, H.; Mehta, A. Synthesis of Schiff bases of 2-Amino-5-aryl-1,3,4-Oxadiazoles and their Evaluation for Antimicrobial Activities. *Journal of General and Applied Microbiology*. 2005, 51(2), 133-141.
- 26. Zhe, Hong. Synthesis, crystal structures, and antimicrobial activity of two thiocyanato-bridged dinuclear copper (II) complexes derived from 2,4dibromo-6-[(2-diethylaminoethylimino) methyl]phenol and 4-nitro-2-[(2- ethylaminoethylimino)methyl]phenol. *Transition Metal Chemistry*. 2008, 33, 797-802.
- M, T. H. Tarafder.; M, A. Ali.; D, J. Wee.; K, Azahari.;
 S, Silong.; K, A. Crouse. Complexes of a tridentate ONS Schiff base. Synthesis and biological properties. *Transition Metal Chemistry*. 2000, 25,456-460.
- T, M. Fasina.; O, O. Qundele.; F, N. Ejiah.; C, U. Dueke-Eze. Biological Activity of Copper (II), Cobalt (II) and Nickel (II) Complexes of Schiff Base Derived from O-phenylenediamine and 5-bromosalicylaldehyde. *International Journal of Biological Chemistry*. 2012, 6, 24-30.
- 29. S,Vedanayaki.; D, Sandhanamalar.; P, Jayaseelan.; R, Rajavel. Synthesis, structural characterization, thermal and antimicrobial evaluation of binuclear Cu(II), Ni(II) and VO(IV) Schiff base complexes. *International Journal of Pharmacy & Technology*, 2010, 02, 1118-1132.
- Erdal, Canpolat,; Mehmet, Kaya. Studies on mononuclear chelates derived from substituted Schiffbase ligands (part 2): synthesis and characterization of a new 5-bromosalicyliden- *p*-aminoacetophenoneoxime and its complexes with Co(II), Ni(II), Cu(II) and Zn(II). *Journal of Coordination Chemistry*. 2004. 57, 1217-1223.
- 31. Liju, Francis. M. Studies on the distribution patterns of toxic metals in cuttlefish (sepia spp.) in relation to levels in food fishes along the west coast of India and safety of

industrial products. Ph.D. Thesis, Cochin University, Kochi India. 2001.

- 32. Shamspur, T.; Sheikhshoaie, I.; Mashhadizadeh, M. H. Flame atomic absorption spectroscopy (FAAS) determination of iron(III) after pre-concentration on to modified analcime zeolite with 5-((4-nitrophenylazo)-*N*-(2',4'-dimethoxyphenyl))salicylaldimine by column method. *J. of Analytical Atomic Spectrometry*, 2005, 20,476-478.
- Sadeghi, S.; Eslahi, M. Naseri.; M, A. Naeimi.; H, Shargh.; H, Shameli. A. Copper Ion Selective Membrane Electrodes Based on Some Schiff Base Derivatives. *Electroanalysis*. 2003, 15 (15-16), 1327-1333.
- Mashhadizadeh, M. H.; Sheikhshoaei, I.; S, Saeid-Nia. Nickel(II)-selective membrane potentiometric sensor using a recently synthesized Schiff base as neutral carrier. Sensors and Actuators Bl: Chemical. 2003, 94 (3), 241-246.
- 35. Mahajan, R. K.; Kaur, I.; M, Kumar. Silver ion-selective electrodes employing Schiff base p-tert-butyl calix[4]arene derivatives as neutral carriers. Sensors and Actuators B: Chemical. 2003, 91 (1-3), 26-31.
- Mashhadizadeh, M. H.; Sheikhshoaei, I. Co²⁺-selective membrane electrode based on the Schiff Base NADS. Analytical and Bioanalytical chemistry. 2003, 375, 708-712.
- L, P. Singh; J, M. Bhatnagar. Copper (II) selective electrochemical sensor based on Schiff Base complexes. Talanta. 2004, 64, 313.
- 38. J, C. Pessoa.; J, Cavaco.; J, Covreia.; D, Costa.; R, T. Henrique's.; R, T. and Gillard, R.D. Preparation and characterization of new oxovanadium (IV) Schiff base complexes derived from salicylaldehyde and simple dipeptides. *Inorganica Chimica Acta*. 2000, 305 (1), 7-13.
- Hai,-Liang. Zhu; Ye,-Xiang. Tong and Xiao,-Ming. Chen. Influence of ligand backbones and counter ions on structures of helical silver (I) complexes with di-Schiff bases derived from phthalaldehydes and diamine. *J. Chem. Soc. Dalton Trans.* 2000, 4182-4186.
- 40. Pui, A and Berdan, I. Studies concerning the formation of cu(ii) coordinative compounds with schiff bases. *Rev. Chim (Bucureşti)*, 2002, January.
- 41. N, W. Alcock.; D,F. Cook.; E, D. McKenzie.; J, M. Worthington. Metal (III) compounds of potentially septadentate $[N_4O_3]$ ligands. Part II. Crystal and Molecular structures of $[M (C_27H_{24}Cl_3N_4O_3] \cdot 3H_2O (M = Cr, Mn).$ *Inorg. Chem. Acta.*, 1980, 38, 107-112.
- 42. Neelima, D. Kulkarni.; P, K. Bhattacharya. Solution and solid state studies of some ternary complexes of Cu (II) involving heteroaromatic *N*-bases and *o*-hydroxy aromatic carbonyls. *Canadian Journal of Chemistry*, 1987, 65(2), 348-352.

- A, A. Osowole.; R, Kempe.; R, Schobert.; K, Effenberger. Synthesis, spectroscopic, thermal and invitro anticancer properties of some M (II) complexes of 3-(-1-(4,6-dimethyl-2-pyrimidinylimino)methyl-2naphthol. Synth. React. Inorg. Met. Org. Chem & Nano-Met.Chem. 2011, 41(7), 825-833.
- 44. A, A. Osowole.; E, J. Akpan. Synthesis, spectroscopic characterization, *in-vitro* anticancer and antimicrobial and properties of some metal(II) complexes of 3-{4,6-dimethoxypyrimidinyl)imino methyl} naphthalen-2-ol. *European Journal of Applied Sciences. 2012,* 4(1), 14-20.
- 45. M,Sonmez.;A, Levent.; M, Sekerci. Synthesis, Characterization, and Thermal Investigation of Some Metal Complexes Containing Polydentate ONO-Donor Heterocyclic Schiff Base Ligand. *Russian Journal of Coordination Chemistry*. 2004, 30(9), 655-659.
- 46. A, A. Osowole.; R,O. Yoade. Synthesis, characterization and biopotency of some mixed ligand metal(II) complexes of 4-amino-6-hydroxy-2-mercapto pyrimidine and 2,2'-bipyridine. *Scientific Journal of Applied Research. 2013*, 1(4), 101-106.
- 47. D, Sakthilatha.; R, Rajavel. The template synthesis, spectral and antibacterial investigation of new N₂O₂ donor Schiff base Cu (II), Ni (II), Co (II), Mn (II) and VO (IV) complexes derived from 2-Hydroxy acetophenone with 4-chloro-2, 6-diaminopyrimidine. J. Chem Pharm Res. 2013, 5(1) 57-63.
- 48. M, Usharani.; E, Akila.; R, Rajavel. Mixed-ligand Schiff base complexes: Synthesis, Spectral Characterization and Antimicrobial activity, *International Journal of Recent Scientific Research*. 2013, 4, 726-731.
- 49. Muzammil, kuddushi; Deesha, khetani; Pranav, Trivedi. Synthesis and Characterization of Schiff base m-nitro aniline and their complexes. *Research Journal of Chemical Sciences*, 2015, 5(5), 52-55.
- 50. Iniama, Grace. E.; Iorkpiligh, TerungwaIsaac. Synthesis, Characterization and Antimicrobial Studies of Mn(II) Co(II) AND Zn(II) Schiff Base Complexes Derived from L-Arginine- 2-Hydroxy-1-Naphthaldehyde. International Journal of Scientific & Technology Research. 2014, 979-982.
- 51. S. Munde.; A, N. Jagdale.; S, M. Jadhav.; T, K. Chondhekar. Synthesis and Characterization of Some Transition Metal Complexes of Unsymmetrical Tetradentate Schiff Base Ligand. *Journal of the Korean Chemical Society*.2009, 53(4), 407-414.

How to cite this article:

Mohammad Muzammil Y. Kuddushi *et al.*2018, Synthesis And Characterization of Schiff Base Aniline With 5-Bromo -2-Hydroxyl Benzaldehyde And Their Metal Complexes. *Int J Recent Sci Res.* 9(4), pp. 26026-26030. DOI: http://dx.doi.org/10.24327/ijrsr.2018.0904.1977
