

International Journal Of

Recent Scientific Research

ISSN: 0976-3031 Volume: 7(5) May -2016

EFFECTIVENESS OF OLIVE OIL MASSAGE ON PREVENTION OF DECUBITUS ULCER AMONG BEDRIDDEN PATIENTS

Banashree Hawaibam., Ranjana Tryambake and Keithellakpam Memchoubi



THE OFFICIAL PUBLICATION OF INTERNATIONAL JOURNAL OF RECENT SCIENTIFIC RESEARCH (IJRSR) http://www.recentscientific.com/ recentscientific@gmail.com



Available Online at http://www.recentscientific.com

International Journal of Recent Scientific Research Vol. 7, Issue, 5, pp. 10933-10937, May, 2016 International Journal of Recent Scientific Re*r*earch

Research Article

EFFECTIVENESS OF OLIVE OIL MASSAGE ON PREVENTION OF DECUBITUS ULCER AMONG BEDRIDDEN PATIENTS

Banashree Hawaibam*., Ranjana Tryambake and Keithellakpam Memchoubi

Bharati Vidyapeeth Deemed University, College of Nursing, Pune-411043

ARTICLE INFO

ABSTRACT

<i>Article History:</i> Received 19th February, 2016 Received in revised form 12 th March, 2016 Accepted 26 th April, 2016 Published online 28 th May, 2016	Patients who are confined to bed are at the risk for developing decubitus ulcer on the body prominences areas.The aim of the study was to assess the effectiveness of olive oil massage on prevention of decubitus ulcer among bedridden patients.The research design adopted for the study was a Quasi-experimental (pretest posttest control group) design.
<i>Keywords:</i> Massage : circular motion massage given for about 10-15 sec using tips of finger on each pressure points. Bedridden : persons who are unable to get out of bed by themselves, non ambulatory patients.	The tool consisted of demographic variables (personal data and clinical data) and observation checklist to assess the signs and symptoms of decubitus ulcer. The study sample consisted of 40, (20 control and 20 experimental)in which olive oil massage were provided twice daily for 7 days in experimental group. The pressure points of decubitus ulcer was assessed by using the observation checklist. The main findings of the study shown that there were reduction in the signs and symptoms of decubitus ulcer in experimental group as compared to control group. The mean score in pretest was 1 which reduced to 0.6 in day 7 posttest without further increase in experimental group. In control group, the mean score in pretest was 0.6 which increased to 2 in day 7 posttest, indicating that decubitus ulcer increased significantly without olive oil massage. The study revealed that olive oil massage was effective on prevention of decubitus ulcer.

Copyright © **Banashree Hawaibam*., Ranjana Tryambake and Keithellakpam Memchoubi, 2016**, this is an open-access article distributed under the terms of the Creative Commons Attribution License, which permits unrestricted use, distribution and reproduction in any medium, provided the original work is properly cited.

INTRODUCTION

Decubitus ulcers are areas where skin and underlying tissues are eroded because of lack of blood flow. They are also called bedsores and pressure sores. Decubiti occur most often in elderly, paralyzed, obese, or very thin and malnourished patients. The first sign of a decubitus ulcer is pale or white skin or a redden area. The patient may complain of pain, burning, or tingling in the area while some patient do not feel any abnormal sensations.¹

According to the National Pressure Ulcer Advisory Panel, "Pressure ulcers are defined as localized areas of tissue necrosis that tend to develop when soft tissue is compressed between a bony prominence and an external surface for a period of time". Decubitus ulcer are a National Health concern because, the most part, they are a preventable cost complication. Decubitus, a Latin word referring to the reclining position². So, decubitus ulcers are ulcers which are developed on lying a flat position.

Advanced sores are slow to heal, so early identification of risk groups and appropriate nursing intervention is best way to

prevent decubitus ulcer. Decubitus ulcer prevention strategies include skin assessment at least daily for redness or signs of discolouration.³

Objectives of the Study

- 1. To assess the pressure points for decubitus ulcer among bed ridden patients before olive oil massage in experimental and control group.
- 2. To assess the pressure points for decubitus ulcer among bed ridden patients after olive oil massage in experimental group.
- 3. To assess the pressure points for decubitus ulcer among bed ridden patients without olive oil massage in control group.
- 4. To compare pre and post score in experimental and control group
- 5. To associate the findings with the selected demographic variables

Hypothesis

 H_0 : There will be no significant effect of olive oil massage on prevention of decubitus ulcer among bedridden patients in selected hospitals of Pune city.

^{*}Corresponding author: Banashree Hawaibam

Bharati Vidyapeeth Deemed University, College of Nursing, Pune-411043

MATERIALS AND METHODS

Research Approach: Quantitative approach

Research Design: The research method adopted for the study was Quasi-Experimental Research design. Keeping in view the objectives of the study, the researcher selected the pre-test posttest control group design.

Experimental group	Pre-test	Experimental	post test
		Treatment	
Control group	Pre-test		post test

Population: The population for the study were the bedridden patients in selected hospitals of Pune city.

Sample size

The sample size selected for this study was 40(20 experimental) and 20 control). Only those who fulfilled the sampling criteria were selected for the study.

Sampling technique

In this study, non-probability purposive technique was used.

Sampling criteria

The following criteria are set to select samples.

Inclusion Criteria

- 1. All bedridden patients
- 2. Bedridden patients admitted in ICU, HDU, Medicine, Surgery and Orthopedic wards.
- 3. Age group between 20-80years.

Exclusion criteria

- 1. Patients who had skin lesions, burns and fractured ribs.
- 2. Patients with decubitus ulcer.

Data Collection Technique and tool

The data was collected from the patients by using observation check list to assess signs and symptoms of decubitus ulcer. Demographic data consisted of persona ldata (age in years and body built) and clinical data (diagnosis and bedridden days) Observation check list consisted of 13 pressure points of supine position, right lateral and left lateral position(i.e.occiput, scapula, spinousprocess, sacrum, heel, ear. iliaccrest, greater trochanter and malleolus) and eight signs and symptoms of decubitus ulcer are assessed (i.e. redness, blister, peeling of skin, ulcer, firm skin, pain and tenderness, warm skin and edema) were assessed.

RESULTS

Description of sample according to personal data

Table 1 shows that in experimental group, 50% of the bed ridden patients had age 61-80 years, 45% of them had age 41-60 years and 5% of them had age 20-40 years. In control group, 55% of the bed ridden patients had age 61-80 years, 30% of them had age 41-60 years and 15% of them had age 20-40 years.

 Table no 1 Description of samples according to personal data in terms of frequency and percentage in experimental group and control group.

N=20+20

Personal data	Control Group		Experimental Group		
	Freq	%	Freq	%	
Age					
20-40 years	3	15%	1	5%	
41-60 years	6	30%	9	45%	
61-80 years	11	55%	10	50%	
Body Built					
Thin	5	25%	6	30%	
Normal	15	75%	13	65%	
Overweight	0	0%	1	5%	

In experimental group, 65% of them had normal body built, 30% of them had thin body built and 5% of them were overweight.

In control group, 75% of them had normal body built and 25% of them had thin body built.

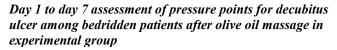
Assessment of the pressure points for decubitus ulcer among bedridden patients before olive oil massage in control group and experimental group

 Table 2 Frequency and percentage showing score of decubitus ulcer among bed ridden patients before olive oil massage in control group and experimental group.

 N=20+20

Sl.no	Score	Control Group		Experimental Group	
	_	Freq	%	Freq	%
1	No ulcer (Score=0)	16	80%	11	55%
2	Mild chance (Score 1-35)	4	20%	9	45%
3	Moderate chance (Score 36-70)	0	0%	0	0%
4	Severe Chance (Score >70)	0	0%	0	0%

Above table 2 shows that before olive oil massage,majority of 80% of the bedridden patients from control group did not had ulcer and majority 55% of the bedridden patients from experimental group did not had ulcer(score 1-35).



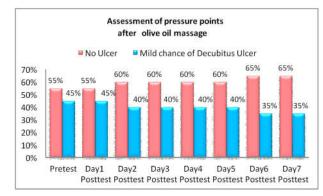


Figure 1 Bargraph showing decubitus ulcer score in experimental group

55% of the bedridden patients from experimental group did not have ulcer which remained same till day 1 post test. On day 2 post test, 60% of them did not have ulcer which remained same till day 5 post test. On day 6 post test, 65% of them did not have ulcer which remained same over day 7 post test. This indicates that the chance of decubitus ulcer was well controlled in experimental group due to olive oil massage.

Day 1 to day 7 assessment of pressure points for decubitus ulcer among bedridden patients in control group

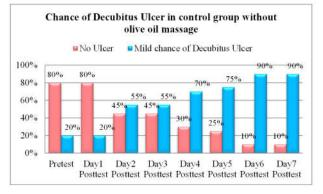


Figure 2 Bar graph showing decubitus ulcer score in control group

Majority 80% of the bedridden patients from control group did not have ulcer which remain same till day 1 post test. On day2 post test,55% of them had mild ulcer which remained same till day 3 post test. On day4 post test, 70% of them had mild chance of ulcer. On day5 post test, 75% of them had mild chance of ulcer. On day6 post test, 90% of them had mild chance of ulcer which remained same over day 7 post test. This indicates that the chance of decubitus ulcer increased in control group without olive oil massage. Majority 80% of the bedridden patients from control group did not have ulcer which remain same till day 1 post test. On day2 post test,55% of them had mild ulcer which remained same till day 3 post test. On day4 post test, 70% of them had mild chance of ulcer. On day5 post test, 75% of them had mild chance of ulcer. On day6 post test, 90% of them had mild chance of ulcer which remained same over day 7 post test. This indicates that the chance of decubitus ulcer increased in control group without olive oil massage.

Comparision of pre and post test in control group and experimental group

In pretest, 55% the bedridden patients from experimental group did not had ulcer and 45% of them had mild chance of Decubitus Ulcer (score 1-35), which remained same till day1 posttest. On day 2 posttest, 60% of them did not have ulcer and 40% of them had mild ulcer which remained same till day 5 posttest. On day6 posttest, 65% of them did not had ulcer and35% of them had mild chance of ulcer which remained same over day 7 posttest.

In pretest, majority of 80% the bedridden patients from control group did not had ulcer and 20% of them had mild chance of Decubitus Ulcer (score 1-35) which remained same till day 1 posttest. On day2 posttest, 45% of them did not have ulcer and 55% of them had mild ulcer which remained same till day 3 posttest. On day4 posttest, 30% of them did not have ulcer and 70% of them had mild chance of ulcer. On day5 posttest, 25% of them did not have ulcer and 75% of them did not have ulcer and 75% of them did not have ulcer and 90% of them had mild chance of ulcer which remained same over day 7 posttest.

Admin	Chance of Decubitus Ulcer	Control		Experimental Group	
		Freq	%	Freq	%
	No ulcer (Score=0)	16	80%	11	55%
Pretest	Mild chance (Score 1-35)	4	20%	9	45%
Pielest	Moderate chance (Score 36-70)	0	0%	0	0%
	Severe Chance (Score >70)	0	0%	0	0%
	No ulcer (Score=0)	16	80%	11	55%
Day1	Mild chance (Score 1-35)	4	20%	9	45%
Posttest	Moderate chance (Score 36-70)	0	0%	0	0%
	Severe Chance (Score >70)	0	0%	0	0%
	No ulcer (Score=0)	9	45%	12	60%
Day2	Mild chance (Score 1-35)	11	55%	8	40%
Posttest	Moderate chance (Score 36-70)	0	0%	0	0%
	Severe Chance (Score >70)	0	0%	0	0%
	No ulcer (Score=0)	9	45%	12	60%
Day3	Mild chance (Score 1-35)	11	55%	8	40%
Posttest	Moderate chance (Score 36-70)	0	0%	0	0%
	Severe Chance (Score >70)	0	0%	0	0%
	No ulcer (Score=0)	6	30%	12	60%
Day4	Mild chance (Score 1-35)	14	70%	8	40%
Posttest	Moderate chance (Score 36-70)	0	0%	0	0%
	Severe Chance (Score >70)	0	0%	0	0%
	No ulcer (Score=0)	5	25%	12	60%
Day5	Mild chance (Score 1-35)	15	75%	8	40%
Posttest	Moderate chance (Score 36-70)	0	0%	0	0%
	Severe Chance (Score >70)	0	0%	0	0%
	No ulcer (Score=0)	2	10%	13	65%
Day6	Mild chance (Score 1-35)	18	90%	7	35%
Posttest	Moderate chance (Score 36-70)	0	0%	0	0%
	Severe Chance (Score >70)	0	0%	0	0%
	No ulcer (Score=0)	2	10%	13	65%
Day7	Mild chance (Score 1-35)	18	90%	7	35%
Posttest	Moderate chance (Score 36-70)	0	0%	0	0%
	Severe Chance (Score >70)	0	0%	0	0%

Table no 3 comparision of control and experimental group.

This indicates that the chance of decubitus ulcer increased in control group without olive oil massage and that the chance of decubitus ulcer was well controlled in experimental group due to olive oil massage.

Comparision of pre and post score (day 1 and day 7)in control and experimental group.

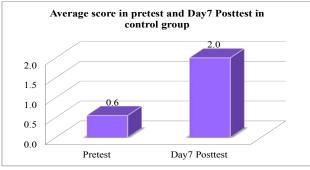


Figure 3 Bargraph showing day 1 and day 7 score in control group.

Researcher applied paired t-test for comparison of pretest and day 7 posttest scores of control group. Average score in pretest was 0.6 which increased to 2 in day 7 posttest without olive oil massage. T-value for this comparison was 7.3 with 19 degrees of freedom. Corresponding p-value was 0.000, which is small (less than 0.05), the null hypothesis is rejected. Thus,score of decubitus ulcer increased significantly without olive oil massage.

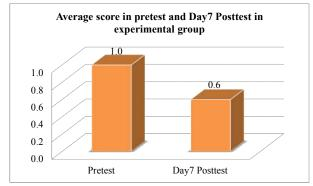


Figure 4 Bargraph showing day 1 and day 7 score in experimental group.

Researcher applied paired t-test for comparision of pretest and day 7 posttest scores of experimental group. Average score in pretest was 1 which reduced to 0.6 in day 7 posttest without further increase after olive oil massage. T-value for this comparison was 2.6 with 19 degrees of freedom. Corresponding p-value was 0.008, which is small (less than 0.05), so, the null hypothesis is rejected. Thus, Olive oil massage is proved to be significantly effective in reducing decubitus ulcer.

Association of pressure points for decubitus ulcer with demographic variables in experimental group

P values are larger (greater than 0.05) .so none of the demographic variables was found to have significant association with the pressure points for decubitus ulcer among bed ridden patients in experimental group.

DISCUSSION

The findings of the study was discussed with the objectives and hypothesis stated. The present study was undertaken to assess the effectiveness of olive oil massage on prevention of decubitus ulcer among bedridden patients in selected hospitals of Pune city. Researcher applied paired t-test for comparison of pretest and day 7 posttest scores of experimental group. Average score in pretest was 1 which reduced to 0.6 in day 7 posttest without further increase after olive oil massage. Tvalue for this comparison was 2.6 with 19 degrees of freedom. Corresponding p-value was 0.008, which is small (less than 0.05), the null hypothesis is rejected.

Also, Researcher applied paired t-test for comparison of pretest and day 7 posttest scores of control group. Average score in pretest was 0.6 which increased to 2 in day 7 posttest without olive oil massage. T-value for this comparison was 7.3 with 19 degrees of freedom. Corresponding p-value was 0.000, which is small (less than 0.05), the null hypothesis is rejected. Decubitus ulcer increased significantly without olive oil massage.

A similar study conducted by Zahra Abbas Ali Madadi et al, (2015) on "the effect of topical olive oil on prevention of bedsore in intensive care units patients".60 samples were selected by simple random sampling technique in interventional group and control group. For three weeks, the control group had received routine skin care and experimental group receive tropical olive oil in addition to the routine care. In his study, five patients (16%) who received routine care plus topical olive oil had developed bedsore after an average of 18.73 ± 5.36 days and twelve patients (40%) who received routine care only had developed bedsore after an average of 15.46 ± 7.40 days. The risks of developing bedsores between two groups were statistically significant (P=0.03). Thus, the study has revealed potential effects of topical olive oil to prevent bedsores in I.C.U. patients.⁴

A study conducted by Naomi Tupper (June 20, 2012) to investigate and evaluate the effectiveness of extra virgin olive oil in the prevention of pressure ulcers. The study found that the fatty acids present in extra virgin olive oil encourage regeneration of the skin, in addition to increasing its hydration, elasticity and strength. The oil was also found to reduce skin breakdown and therefore offer protection to areas of skin that were subjected to long periods of friction or pressure, in patients who were confined to wheelchairs or bedridden.⁵

CONCLUSION

The study revealed that olive oil massage was effective on prevention of decubitus ulcer among bedridden patients admitted in selected hospital of pune city.

Acknowledgement

Firstly, I am grateful to Almighty God whose grace, unconditional love and blessings accompanied me throughout the study. I am also thankful to my mom, Bijaya Devi and my dad, Okendro Singh and to my brother and sister, Rahul and Priyanka for their constant support and help. I express my profound gratitude to my Guide Mrs. Ranajana Tryambake, Assistant Professor, Bharati Vidyapeeth College of Nursing, Pune, (Medical Surgical Nsg) and my co-guide Mrs. keithellakpam Memchoubi, Asst. Professor (Obstetrics and Gynecology Nsg.) who through their constant encouragement, valuable guidance and sustained patience made me accomplish this study.

I extend my gratitude to Dr.Maj. (Mrs.) Tapti Bhattarchajee, Research co-ordinator, College of Nursing, Bharati Vidyapeeth Deemed University, Pune for her valuable suggestions & timely support.

I would like to thank all the experts in the field of Nursing, Ayurvedhic Doctor, Statisticians and Physicians, for their valuable suggestions and validation of the data collection instrument.

1 specially thank all the participants of this study. Without their co-operation it would have been impossible to conduct the study.

1 am totally indebted to Mr. Sunil Kumar for his constant encouragement, patience and support throughout the study.

References

- 1. Sheila A. Mosby's Textbook for Nursing Assistants. 3rd ed.USA. Mosby.1992.p.221-226.
- 2. Ruth A, Mary L, Barbara P, Barbara J, Donald J, Dennis L etal. Acute and Chronic Wounds: Nursing Management.USA.Mosby.1992.p.106-41,152.
- 3. http://www.betterhealth.vic.gov.au/bhcv2/bhcarticles. nsf/pages/Pressure_sores
- 4. Zahra Abbas Ali Madadi, Reza Zeighami, Jalil Azimian, Amir Javadi. The effect of topical olive oil on prevention of bedsore in intensive care units patients. *International Journal of Research in Medical Sciences*.2015; 3(9):2342-2347
- 5. Naomi Tupper, New Olive Oil Product Treats Pressure Ulcers in High Risk Patients. Olive oil health, Olive oil research; June 20, 2012

How to cite this article:

Banashree Hawaibam, Ranjana Tryambake, Keithellakpam Memchoubi.2016, Effectiveness of Olive oil massage on prevention of Decubiitus ulcer among bedridden patients.. *Int J Recent Sci Res.* 7(5), pp. 10933-10937.

